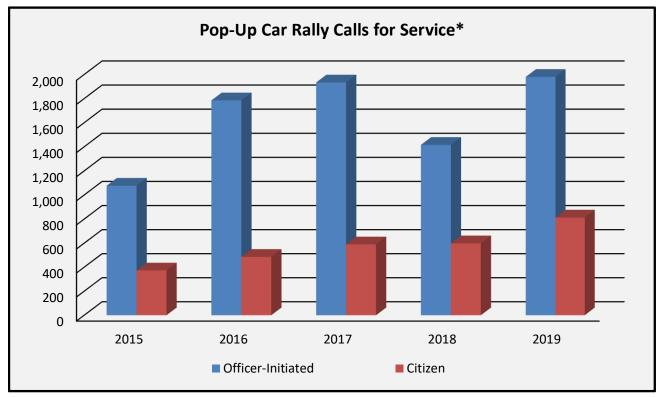
Pop-Up Car Rally 2019

Prepared by Crime Analyst, Brandon Reim

Pop-Up Car Rally Five-Year Comparison

| | 2015 | 2016 | 2017 | 2018 | 2019 |
|-------------------|-------|-------|-------|-------|-------|
| Officer-Initiated | 1,077 | 1,785 | 1,934 | 1,416 | 1,980 |
| Citizen | 373 | 486 | 590 | 599 | 813 |
| TOTAL | 1,450 | 2,271 | 2,524 | 2,015 | 2,793 |



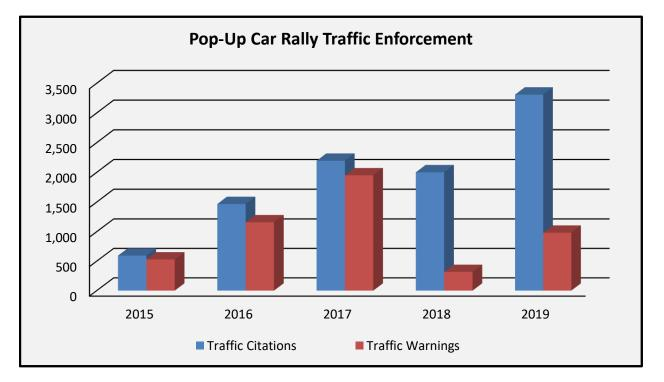
*Business Checks, Residential Checks, and City-Owned Property Checks are not included in these numbers.

| <u> Thursday - Sunday</u> | | |
|---------------------------|------------------------------------|----------------------------------------------------|
| 10/1/15 - 10/4/15 | ***Hurricane Joaquin*** | |
| 9/29/16 - 10/2/16 | ***Lots of Rain*** | |
| 9/28/17 - 10/1/17 | | |
| 9/27/18 - 9/30/18 | ***Weather forecast called for bac | d weather, but it turned out to be partly sunny*** |
| 9/26/19 - 9/29/19 | | |

LAW ENFORCEMENT SENSITIVE - DO NOT RELEASE TO PUBLIC, MEDIA, OR SOCIAL MEDIA

Pop-Up Car Rally Five-Year Comparison

| | 2015 | 2016 | 2017 | 2018 | 2019 |
|-------------------|------|-------|-------|-------|-------|
| Traffic Citations | 594 | 1,467 | 2,195 | 2,001 | 3,309 |
| Traffic Warnings | 529 | 1,159 | 1,950 | 317 | 983 |



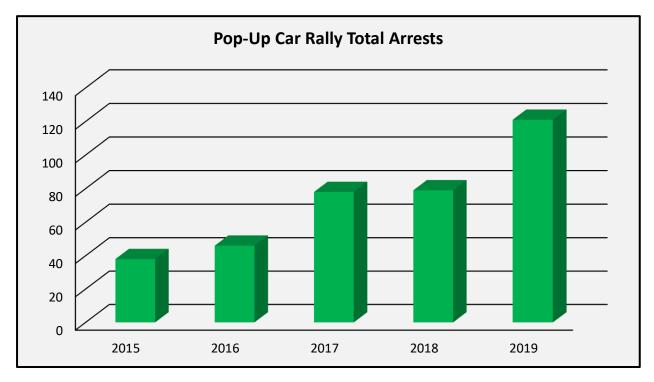
| 2019 | Traffic Stops | Traffic Citations | Traffic Warnings |
|-----------------------------------|---------------|-------------------|------------------|
| Ocean City Police Department | 770 | 1,614 | 61 |
| Worcester County Sheriff's Office | 107 | 70 | 90 |
| NRP | 186 | 514 | 142 |
| MDTA | 57 | 22 | 54 |
| Maryland State Police | 1,345 | 1,329 | 722 |
| TOTAL | 2,465 | 3,549 | 1,069 |

NOTE: These stats were pulled from Delta Plus (E-TIX). As for Maryland State Police, the First Sergeant ran his own query and provided OCPD with those stats to be included as such in the table above.

LAW ENFORCEMENT SENSITIVE - DO NOT RELEASE TO PUBLIC, MEDIA, OR SOCIAL MEDIA

Pop-Up Car Rally Five-Year Comparison

| | 2015 | 2016 | 2017 | 2018 | 2019 |
|----------------|------|------|------|------|------|
| Total Arrests | 38 | 46 | 78 | 79 | 121 |
| Drug Arrests | 0 | 1 | 4 | 3 | 3 |
| DUI Arrests | 9 | 10 | 10 | 5 | 4 |
| Weapon Arrests | 3 | 2 | 9 | 5 | 6 |



LAW ENFORCEMENT SENSITIVE - DO NOT RELEASE TO PUBLIC, MEDIA, OR SOCIAL MEDIA

Seatbelt Enforcement 2019

| THURSDAY (9/2 |) 1000 hours - 1500 hou | urs - North Division Street |
|----------------------------|-------------------------|-----------------------------|
| Traffic Stops Citations | 41 73 | |
| Tows | 4 Three vehicles ; one | motor scooter |
| Arrests | 1 Fleeing and weapons | |
| | 1000 hours 1500 hours | North Division Street |
| FRIDAT (9/27) | 1000 nours - 1500 nours | s - North Division Street |
| Traffic Stops | 76 | |
| Citations | 138 | |
| Tows | 4 | |
| Alcohol Citations | 2 | |
| Suspended Drivers | 1 | |
| EROs | 12 | |
| | | |
| SATURDAY (9/2 |) 1000 hours - 1200 hou | urs - North Division Street |
| Traffic Stops | 24 | |
| Citations | 54 | |
| Tows | 1 | |
| EROs | 12 | |

SATURDAY (9/28) 1300 hours - 1500 hours - 33rd Street

Warrant

1

| Traffic Stops | 24 |
|-----------------|----|
| Citations | 48 |
| Tows | 2 |
| EROs | 1 |
| Civil Citations | 2 |
| | |

Arrests

Part I Crimes Pop-Up Car Rally

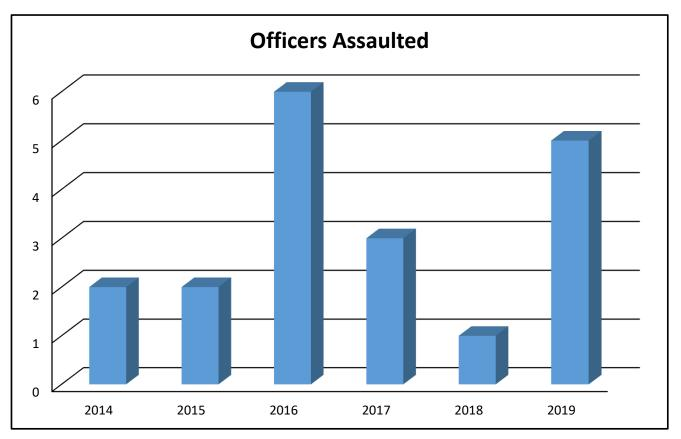
| | 2014 | 2015 | 2016 | 2017 | 2018 | 2019 |
|--------------------|------|------|------|------|------|------|
| Homicide | 0 | 0 | 0 | 0 | 0 | 0 |
| Forcible Rape | 0 | 0 | 0 | 0 | 0 | 0 |
| Robbery | 0 | 0 | 0 | 0 | 0 | 0 |
| Agg. Assault | 2 | 1 | 0 | 0 | 0 | 0 |
| Burglary | 4 | 0 | 4 | 2 | 1 | 1 |
| Residential | 4 | 0 | 3 | 2 | 1 | 1 |
| Other | 0 | 0 | 1 | 0 | 0 | 0 |
| Larceny | 17 | 6 | 8 | 15 | 7 | 14 |
| From Auto | 3 | 1 | 1 | 8 | 0 | 0 |
| Auto Theft | 1 | 0 | 0 | 1 | 0 | 0 |
| Arson | 0 | 0 | 0 | 0 | 0 | 0 |
| TOTAL PART I CRIME | 24 | 7 | 12 | 18 | 8 | 15 |
| Common Assault | 13 | 5 | 13 | 11 | 8 | 15 |
| Sex Offense | 3 | 0 | 2 | 1 | 1 | 3 |
| TOTAL CRIME | 40 | 12 | 27 | 30 | 17 | 33 |

Source: These numbers are from RMS.

LAW ENFORCEMENT SENSITIVE

Officers Assaulted During the Pop-Up Car Rally

| | Officers | |
|------|-----------|---------------------------------------------------------------|
| | Assaulted | |
| 2014 | 2 | Police Horses (separate incidents) |
| 2015 | 2 | |
| 2016 | 6 | |
| 2017 | 3 | One was a Worcester County Deputy, and one was an MSP Trooper |
| 2018 | 1 | |
| 2019 | 5 | One was an MSP Trooper |





Ocean City Police Department Calls for Service and Arrests

| | | Week | |
|-----------------------------|---------------------|---------|-------------|
| | Avg of '14 - '18 | 2019 | % Chg |
| Total CFS ¹ | 2,285 | 2,933 | 28% |
| Officer Initiated | 1,753 | 2,119 | 21% |
| Citizen Initiated | 532 | 814 | 53% |
| Assault Domestic Assault | 6 10 | 9 13 | 50% 30% |
| Burglary | 2 | 2 | 0% |
| CDS Violation | 12 | 13 | 8% |
| MDOP | 9 | 14 | 56% |
| Robbery | 0 | 0 | N.C. |
| Theft | 11 | 16 | 45% |
| Sex Offense | 0 | 1 | N.C. |
| Indecent Exposure | 1 | 1 | 0% |
| Disorderly | 348 | 605 | 74% |
| Noise Complaint | 12 | 13 | 8% |
| Emerg. Committal | 0 | 2 | N.C. |
| Total Arrests ² | 60 | 121 | 102% |
| Drug Arrests | 2 | 3 | 50% |
| DUI Arrests | 8 | 4 | -50% |
| Weapon Arrests | 4 | 6 | 50% |
| Demoflush ³ | 182,626 | 163,971 | -10% |

¹ The calls for service (CFS) come frome CAD Resource. These numbers do not reflect actual reports that are written. These numbers are the calls that come in to Communications and result in an officer responding to a scene for any given nature.

² The number of arrests come from RMS. If one person is arrested for DUI, and the officer finds heroin on the arrestee from the search incident to arrest, this one arrest will count for one DUI arrest *and* one drug arrest, even though only one person was arrested. In other words, the arrest stats should be interpreted as follows:

EXAMPLE: In 2019, four (4) people were *charged with* DUI.

³ The demoflush numbers come from the Planning and Development Department.

N.C. = Not Calculable



© Ocean City Police Department Calls for Service and Arrests

| Calls for Service | | | | | | |
|-------------------|---------|-------|-------|--|--|--|
| | Officer | Total | | | | |
| | CFS | CFS | CFS | | | |
| 2014 | 1,710 | 608 | 2,318 | | | |
| 2015 | 1,329 | 375 | 1,704 | | | |
| 2016 | 2,041 | 486 | 2,527 | | | |
| 2017 | 2,143 | 592 | 2,735 | | | |
| 2018 | 1,541 | 599 | 2,140 | | | |
| Avg. | 1,753 | 532 | 2,285 | | | |
| 2019 | 2,119 | 814 | 2,933 | | | |

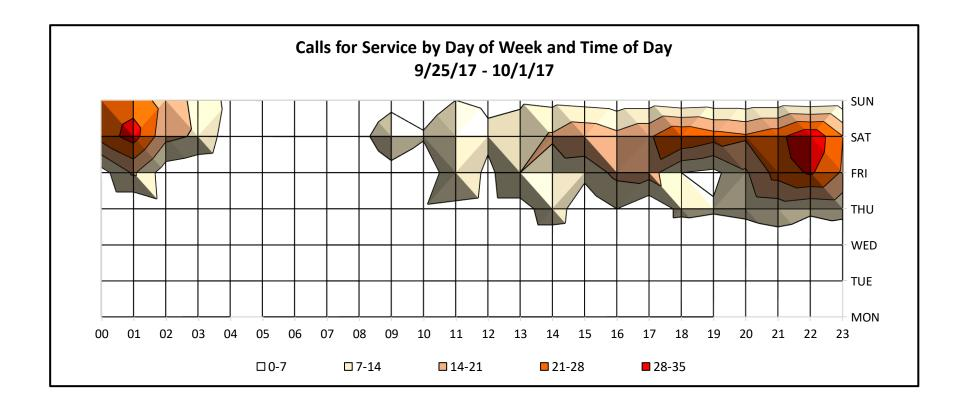
Calls for Service Avg. Assault Domestic Assault/Disp. Burglary **CDS** Violation MDOP Robbery Theft Rape/Sex Offense Indecent Exposure Disorderly Noise Complaint Emerg. Committal

| Arrests | | | | | | | | |
|---------|-------|------|-----|--------|--|--|--|--|
| | Total | Drug | DUI | Weapon | | | | |
| 2014 | 57 | 3 | 5 | 3 | | | | |
| 2015 | 38 | 0 | 9 | 3 | | | | |
| 2016 | 46 | 1 | 10 | 2 | | | | |
| 2017 | 78 | 4 | 10 | 9 | | | | |
| 2018 | 79 | 3 | 5 | 5 | | | | |
| Avg. | 60 | 2 | 8 | 4 | | | | |
| 2019 | 121 | 3 | 4 | 6 | | | | |

Pop-Up Car Rally THURSDAY - SUNDAY

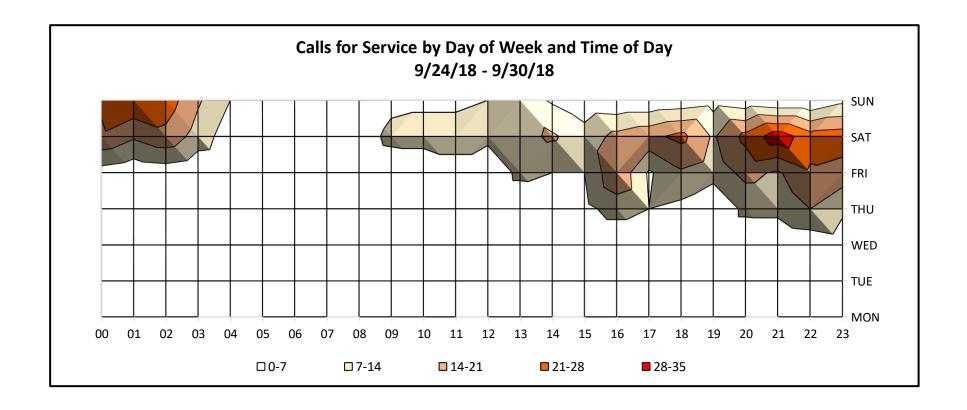
| | Calls for Service 9/25/17 - 10/1/17 | | | | | | | | | |
|-------|-------------------------------------|-----|-----|-----|-----|-----|-----|-------|--|--|
| | MON | TUE | WED | THU | FRI | SAT | SUN | TOTAL | | |
| 00 | 3 | 2 | 0 | 0 | 4 | 24 | 22 | 55 | | |
| 01 | 3 | 2 | 0 | 0 | 15 | 31 | 25 | 76 | | |
| 02 | 2 | 0 | 1 | 4 | 3 | 16 | 18 | 44 | | |
| 03 | 1 | 0 | 0 | 0 | 1 | 13 | 12 | 27 | | |
| 04 | 0 | 1 | 0 | 0 | 0 | 3 | 5 | 9 | | |
| 05 | 0 | 0 | 0 | 0 | 0 | 3 | 0 | 3 | | |
| 06 | 1 | 0 | 0 | 0 | 0 | 0 | 0 | 1 | | |
| 07 | 2 | 0 | 0 | 0 | 0 | 5 | 1 | 8 | | |
| 08 | 1 | 1 | 2 | 1 | 1 | 5 | 1 | 12 | | |
| 09 | 1 | 1 | 0 | 2 | 5 | 11 | 5 | 25 | | |
| 10 | 1 | 1 | 0 | 6 | 0 | 8 | 2 | 18 | | |
| 11 | 1 | 0 | 0 | 5 | 14 | 14 | 7 | 41 | | |
| 12 | 3 | 0 | 2 | 4 | 5 | 9 | 5 | 28 | | |
| 13 | 0 | 1 | 2 | 4 | 14 | 10 | 6 | 37 | | |
| 14 | 2 | 0 | 2 | 11 | 10 | 15 | 5 | 45 | | |
| 15 | 2 | 2 | 1 | 2 | 9 | 20 | 4 | 40 | | |
| 16 | 1 | 0 | 1 | 7 | 16 | 16 | 3 | 44 | | |
| 17 | 0 | 0 | 1 | 1 | 17 | 20 | 3 | 42 | | |
| 18 | 2 | 0 | 0 | 9 | 7 | 28 | 1 | 47 | | |
| 19 | 0 | 2 | 1 | 8 | 5 | 24 | 2 | 42 | | |
| 20 | 0 | 0 | 2 | 9 | 13 | 22 | 2 | 48 | | |
| 21 | 0 | 1 | 4 | 10 | 24 | 26 | 2 | 67 | | |
| 22 | 0 | 0 | 3 | 8 | 29 | 34 | 1 | 75 | | |
| 23 | 0 | 0 | 2 | 9 | 20 | 21 | 2 | 54 | | |
| TOTAL | 26 | 14 | 24 | 100 | 212 | 378 | 134 | 888 | | |

Note: CFS have been filtered to include only CFS pertaining to crime and unruly behavior.



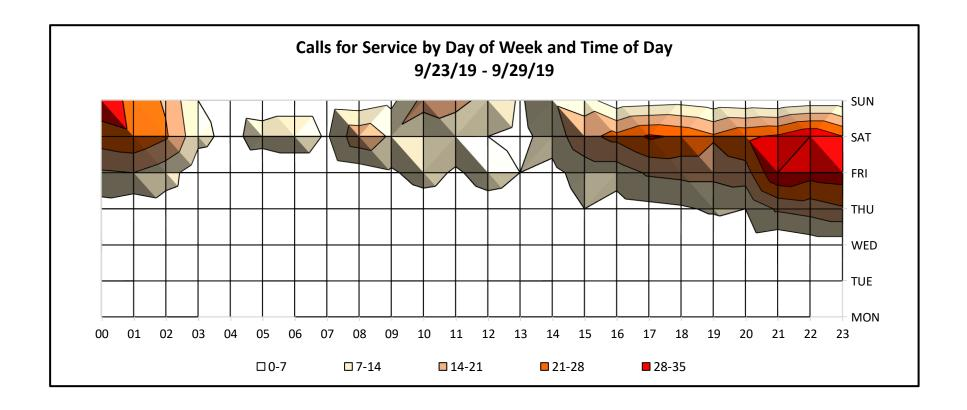
| Calls for Service 9/24/18 - 9/30/18 | | | | | | | | | |
|-------------------------------------|-----|-----|-----|-----|-----|-----|-----|-------|--|
| | MON | TUE | WED | THU | FRI | SAT | SUN | TOTAL | |
| 00 | 0 | 0 | 1 | 1 | 4 | 20 | 22 | 48 | |
| 01 | 1 | 1 | 3 | 2 | 2 | 15 | 27 | 51 | |
| 02 | 1 | 0 | 3 | 0 | 3 | 19 | 25 | 51 | |
| 03 | 0 | 1 | 0 | 2 | 1 | 11 | 15 | 30 | |
| 04 | 0 | 0 | 2 | 0 | 0 | 3 | 7 | 12 | |
| 05 | 0 | 0 | 0 | 0 | 0 | 0 | 7 | 7 | |
| 06 | 1 | 0 | 1 | 0 | 1 | 1 | 5 | 9 | |
| 07 | 0 | 0 | 0 | 1 | 0 | 2 | 2 | 5 | |
| 08 | 0 | 0 | 0 | 0 | 1 | 3 | 0 | 4 | |
| 09 | 1 | 0 | 0 | 5 | 2 | 9 | 5 | 22 | |
| 10 | 2 | 0 | 0 | 3 | 3 | 9 | 6 | 23 | |
| 11 | 0 | 1 | 2 | 1 | 5 | 9 | 6 | 24 | |
| 12 | 0 | 0 | 0 | 0 | 1 | 9 | 7 | 17 | |
| 13 | 1 | 0 | 2 | 0 | 9 | 12 | 11 | 35 | |
| 14 | 0 | 0 | 0 | 1 | 7 | 15 | 6 | 29 | |
| 15 | 0 | 2 | 0 | 5 | 7 | 10 | 2 | 26 | |
| 16 | 2 | 0 | 0 | 10 | 20 | 16 | 1 | 49 | |
| 17 | 0 | 1 | 0 | 7 | 6 | 19 | 1 | 34 | |
| 18 | 1 | 0 | 0 | 5 | 13 | 23 | 2 | 44 | |
| 19 | 2 | 0 | 0 | 0 | 10 | 13 | 4 | 29 | |
| 20 | 0 | 1 | 0 | 9 | 16 | 23 | 2 | 51 | |
| 21 | 0 | 0 | 1 | 9 | 13 | 32 | 0 | 55 | |
| 22 | 1 | 1 | 2 | 14 | 20 | 24 | 0 | 62 | |
| 23 | 1 | 2 | 4 | 8 | 18 | 25 | 5 | 63 | |
| TOTAL | 14 | 10 | 21 | 83 | 162 | 322 | 168 | 780 | |

Note: CFS have been filtered to include only CFS pertaining to crime and unruly behavior.

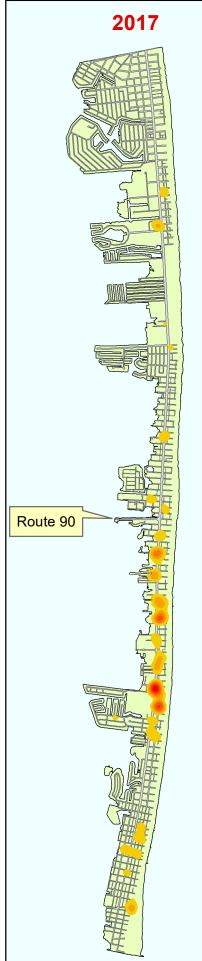


| | Calls for Service 9/23/19 - 9/29/19 | | | | | | | | | | |
|-------|-------------------------------------|-----|-----|-----|-----|-----|-----|-------|--|--|--|
| | MON | TUE | WED | THU | FRI | SAT | SUN | TOTAL | | | |
| 00 | 2 | 3 | 1 | 4 | 13 | 25 | 32 | 80 | | | |
| 01 | 1 | 0 | 1 | 2 | 14 | 27 | 26 | 71 | | | |
| 02 | 2 | 0 | 0 | 4 | 10 | 22 | 20 | 58 | | | |
| 03 | 0 | 0 | 0 | 2 | 3 | 9 | 7 | 21 | | | |
| 04 | 0 | 0 | 0 | 0 | 2 | 5 | 4 | 11 | | | |
| 05 | 0 | 0 | 0 | 0 | 1 | 10 | 3 | 14 | | | |
| 06 | 0 | 1 | 0 | 0 | 1 | 12 | 3 | 17 | | | |
| 07 | 1 | 0 | 0 | 2 | 1 | 6 | 3 | 13 | | | |
| 08 | 0 | 0 | 0 | 1 | 3 | 19 | 2 | 25 | | | |
| 09 | 2 | 0 | 1 | 1 | 6 | 13 | 5 | 28 | | | |
| 10 | 2 | 1 | 1 | 3 | 10 | 10 | 16 | 43 | | | |
| 11 | 1 | 1 | 1 | 2 | 6 | 12 | 15 | 38 | | | |
| 12 | 0 | 1 | 0 | 4 | 10 | 7 | 13 | 35 | | | |
| 13 | 1 | 3 | 0 | 3 | 7 | 5 | 6 | 25 | | | |
| 14 | 0 | 0 | 0 | 3 | 5 | 10 | 13 | 31 | | | |
| 15 | 1 | 2 | 3 | 7 | 10 | 19 | 10 | 52 | | | |
| 16 | 0 | 2 | 4 | 4 | 10 | 23 | 2 | 45 | | | |
| 17 | 1 | 0 | 1 | 5 | 15 | 29 | 3 | 54 | | | |
| 18 | 1 | 0 | 1 | 6 | 16 | 27 | 4 | 55 | | | |
| 19 | 1 | 0 | 1 | 8 | 16 | 22 | 2 | 50 | | | |
| 20 | 2 | 0 | 3 | 7 | 18 | 27 | 1 | 58 | | | |
| 21 | 3 | 2 | 1 | 15 | 35 | 29 | 0 | 85 | | | |
| 22 | 0 | 0 | 3 | 17 | 31 | 44 | 2 | 97 | | | |
| 23 | 0 | 0 | 3 | 20 | 32 | 28 | 2 | 85 | | | |
| TOTAL | 21 | 16 | 25 | 120 | 275 | 440 | 194 | 1091 | | | |

Note: CFS have been filtered to include only CFS pertaining to crime and unruly behavior.

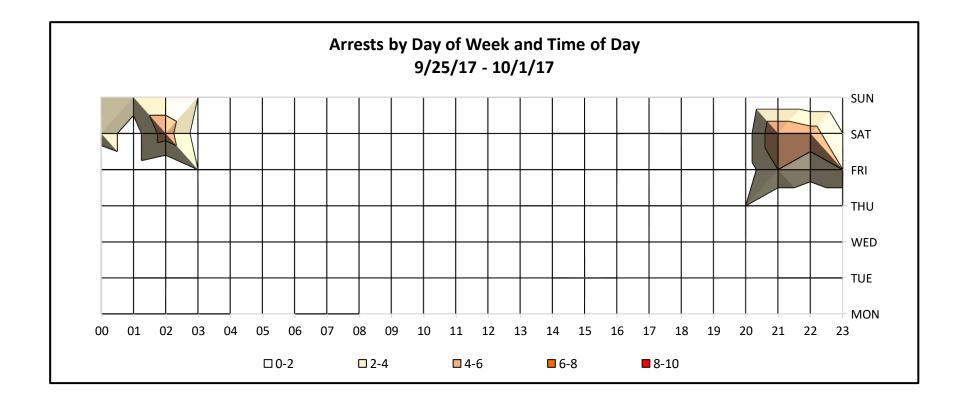


Problem Locations for Pop-Up Car Rally - Based on Past CFS

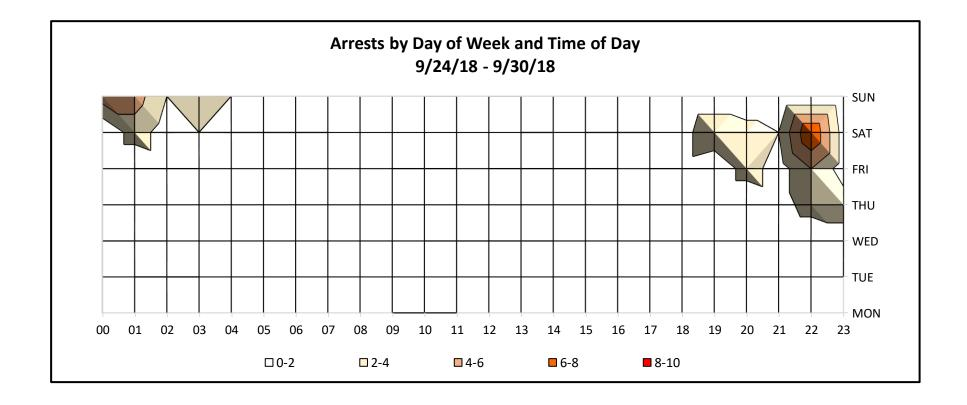




| Arrests 9/25/17 - 10/1/17 | | | | | | | | | |
|---------------------------|-----|-----|-----|-----|-----|-----|-----|-------|--|
| | MON | TUE | WED | THU | FRI | SAT | SUN | TOTAL | |
| 00 | 1 | 0 | 0 | 0 | 0 | 3 | 2 | 6 | |
| 01 | 0 | 0 | 0 | 0 | 1 | 1 | 3 | 5 | |
| 02 | 2 | 1 | 0 | 0 | 0 | 5 | 3 | 11 | |
| 03 | 1 | 0 | 0 | 0 | 2 | 1 | 2 | 6 | |
| 04 | 0 | 0 | 0 | 0 | 0 | 1 | 0 | 1 | |
| 05 | 0 | 0 | 0 | 0 | 0 | 1 | 0 | 1 | |
| 06 | 0 | 0 | 0 | 0 | 0 | 0 | 0 | 0 | |
| 07 | 1 | 0 | 0 | 0 | 0 | 0 | 0 | 1 | |
| 08 | 0 | 0 | 0 | 0 | 0 | 0 | 0 | 0 | |
| 09 | 0 | 0 | 1 | 0 | 0 | 0 | 0 | 1 | |
| 10 | 0 | 0 | 0 | 0 | 0 | 0 | 0 | 0 | |
| 11 | 0 | 0 | 0 | 1 | 0 | 0 | 0 | 1 | |
| 12 | 0 | 0 | 0 | 1 | 0 | 0 | 0 | 1 | |
| 13 | 0 | 0 | 0 | 1 | 0 | 0 | 2 | 3 | |
| 14 | 0 | 0 | 0 | 0 | 0 | 0 | 0 | 0 | |
| 15 | 0 | 2 | 0 | 0 | 1 | 1 | 0 | 4 | |
| 16 | 0 | 0 | 0 | 0 | 1 | 1 | 0 | 2 | |
| 17 | 0 | 0 | 0 | 1 | 0 | 2 | 0 | 3 | |
| 18 | 0 | 0 | 0 | 0 | 1 | 0 | 1 | 2 | |
| 19 | 0 | 0 | 0 | 0 | 0 | 1 | 0 | 1 | |
| 20 | 0 | 0 | 0 | 2 | 1 | 1 | 0 | 4 | |
| 21 | 0 | 0 | 0 | 0 | 4 | 6 | 0 | 10 | |
| 22 | 0 | 1 | 0 | 0 | 3 | 5 | 0 | 9 | |
| 23 | 0 | 0 | 0 | 0 | 4 | 2 | 0 | 6 | |
| TOTAL | 5 | 4 | 1 | 6 | 18 | 31 | 13 | 78 | |



| | Arrests 9/24/18 - 9/30/18 | | | | | | | | | | |
|-------|---------------------------|-----|-----|-----|-----|-----|-----|-------|--|--|--|
| | MON | TUE | WED | THU | FRI | SAT | SUN | TOTAL | | | |
| 00 | 0 | 0 | 0 | 0 | 0 | 0 | 5 | 5 | | | |
| 01 | 0 | 0 | 1 | 0 | 0 | 3 | 5 | 9 | | | |
| 02 | 0 | 1 | 0 | 0 | 1 | 1 | 2 | 5 | | | |
| 03 | 0 | 0 | 0 | 0 | 0 | 2 | 2 | 4 | | | |
| 04 | 0 | 0 | 0 | 0 | 0 | 1 | 2 | 3 | | | |
| 05 | 0 | 0 | 0 | 0 | 0 | 0 | 0 | 0 | | | |
| 06 | 0 | 0 | 0 | 0 | 0 | 1 | 0 | 1 | | | |
| 07 | 0 | 0 | 0 | 0 | 0 | 0 | 0 | 0 | | | |
| 08 | 0 | 0 | 0 | 0 | 0 | 0 | 0 | 0 | | | |
| 09 | 0 | 0 | 0 | 0 | 0 | 0 | 0 | 0 | | | |
| 10 | 1 | 0 | 0 | 0 | 1 | 0 | 0 | 2 | | | |
| 11 | 0 | 0 | 1 | 0 | 0 | 0 | 1 | 2 | | | |
| 12 | 0 | 0 | 0 | 0 | 0 | 0 | 1 | 1 | | | |
| 13 | 0 | 0 | 1 | 0 | 1 | 0 | 0 | 2 | | | |
| 14 | 0 | 0 | 0 | 0 | 0 | 1 | 0 | 1 | | | |
| 15 | 0 | 0 | 0 | 0 | 1 | 1 | 0 | 2 | | | |
| 16 | 0 | 0 | 0 | 0 | 0 | 0 | 0 | 0 | | | |
| 17 | 0 | 0 | 0 | 1 | 0 | 1 | 0 | 2 | | | |
| 18 | 0 | 0 | 0 | 0 | 1 | 1 | 0 | 2 | | | |
| 19 | 0 | 0 | 0 | 0 | 0 | 4 | 0 | 4 | | | |
| 20 | 0 | 0 | 0 | 0 | 3 | 3 | 0 | 6 | | | |
| 21 | 0 | 0 | 0 | 1 | 1 | 2 | 0 | 4 | | | |
| 22 | 0 | 0 | 0 | 3 | 4 | 8 | 0 | 15 | | | |
| 23 | 0 | 0 | 1 | 3 | 1 | 1 | 0 | 6 | | | |
| TOTAL | 1 | 1 | 4 | 8 | 14 | 30 | 18 | 76 | | | |



| | Arrests 9/23/19 - 9/29/19 | | | | | | | | | | |
|-------|---------------------------|-----|-----|-----|-----|-----|-----|-------|--|--|--|
| | MON | TUE | WED | THU | FRI | SAT | SUN | TOTAL | | | |
| 00 | 0 | 0 | 3 | 0 | 2 | 6 | 6 | 17 | | | |
| 01 | 0 | 0 | 0 | 0 | 8 | 4 | 5 | 17 | | | |
| 02 | 0 | 1 | 0 | 0 | 0 | 4 | 6 | 11 | | | |
| 03 | 0 | 0 | 0 | 0 | 0 | 1 | 1 | 2 | | | |
| 04 | 0 | 0 | 0 | 0 | 0 | 0 | 0 | 0 | | | |
| 05 | 0 | 0 | 0 | 1 | 0 | 0 | 0 | 1 | | | |
| 06 | 0 | 0 | 0 | 0 | 0 | 0 | 1 | 1 | | | |
| 07 | 0 | 0 | 0 | 0 | 0 | 0 | 0 | 0 | | | |
| 08 | 0 | 0 | 0 | 0 | 0 | 0 | 0 | 0 | | | |
| 09 | 0 | 0 | 0 | 0 | 1 | 5 | 0 | 6 | | | |
| 10 | 0 | 0 | 0 | 0 | 0 | 1 | 0 | 1 | | | |
| 11 | 0 | 0 | 0 | 1 | 0 | 0 | 0 | 1 | | | |
| 12 | 0 | 0 | 0 | 0 | 0 | 0 | 0 | 0 | | | |
| 13 | 0 | 0 | 0 | 0 | 1 | 0 | 1 | 2 | | | |
| 14 | 1 | 0 | 0 | 0 | 0 | 0 | 0 | 1 | | | |
| 15 | 0 | 1 | 0 | 0 | 0 | 1 | 2 | 4 | | | |
| 16 | 0 | 1 | 2 | 0 | 0 | 2 | 0 | 5 | | | |
| 17 | 0 | 0 | 0 | 0 | 0 | 6 | 0 | 6 | | | |
| 18 | 0 | 0 | 0 | 0 | 1 | 4 | 0 | 5 | | | |
| 19 | 0 | 0 | 1 | 0 | 1 | 4 | 2 | 8 | | | |
| 20 | 0 | 0 | 0 | 0 | 1 | 3 | 0 | 4 | | | |
| 21 | 1 | 0 | 0 | 0 | 2 | 6 | 0 | 9 | | | |
| 22 | 0 | 0 | 0 | 2 | 6 | 2 | 2 | 12 | | | |
| 23 | 0 | 0 | 1 | 3 | 6 | 9 | 1 | 20 | | | |
| TOTAL | 2 | 3 | 7 | 7 | 29 | 58 | 27 | 133 | | | |

