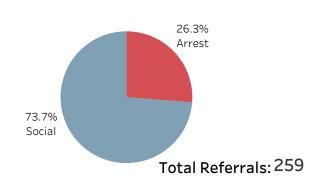
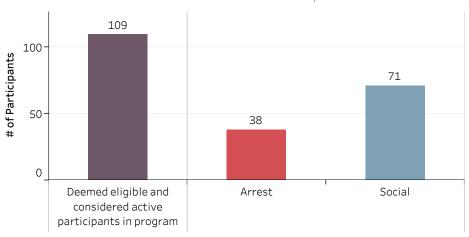
Total Referral by SubCategory



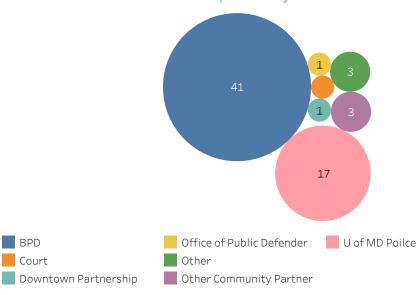
Considered Active Participants



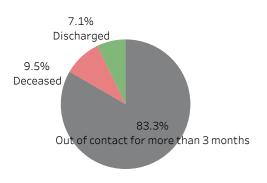
Current Acitve Participants by Category

Current Active Participants	Arrest	Social
67	24	43

Acitve Participants by Referral Source



Currently Inactive



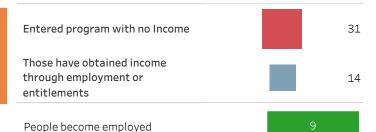
Total Inactive:42

Data Source: LEAD Data

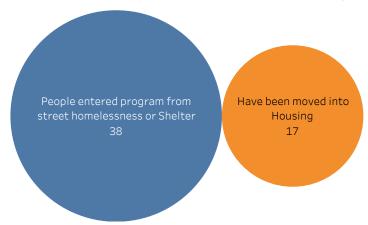
Active Participant in Housing

People entered program from street homelessness or Shelter 56.7% People Entered program living with family and friends or other unstable housing placement 26.9% Living in Independent housing 16.4%

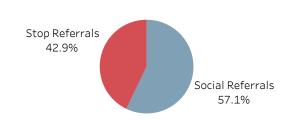
Active Participant w Income



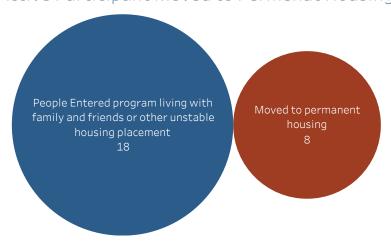
Active Participant moved into Housing



Recidivism Re-Arrest



Active Participant Moved to Permenat Housing



Recidivism w Reason

Assault		3
CDS related		5
Discharge of bb gun		1
Driving without license		1
Prostitution		1
Theft		3
Still Active and Engaged		7
Total # of Participants who have been re-arrests	14	

Data Source: LEAD Data