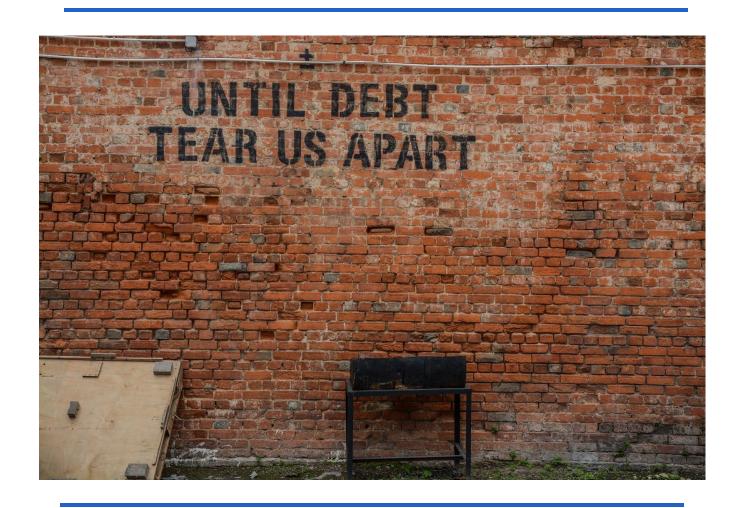
NO EXIT: HOW MARYLAND'S DEBT COLLECTION PRACTICES DEEPEN POVERTY & WIDEN THE RACIAL WEALTH GAP





By Robyn Dorsey & Marceline White June, 2018

ABOUT THE AUTHORS

Robyn Dorsey is the Policy Research & Reinvestment Manager at the Maryland Consumer Rights Coalition where she oversees the organization's Community Reinvestment Act work. Prior to coming to MCRC, Robyn was a Regional Organizer at NCRC where she provided technical support in leveraging the Community Reinvestment Act to organizations from Maryland to Maine. She has a Masters of Social Work in Social Action and Community Development from the University of Maryland. Robyn is a proud resident of Highlandtown, Baltimore and serves on the board of the Highlandtown Community Association.

Marceline White is the Executive Director of the Maryland Consumer Rights Coalition (MCRC). She has written about debt settlement abuses, rent-to-own stores, foreclosure issues, auto fraud, and for-profit schools for MCRC. She has written op-eds for the Baltimore Sun, and been interviewed by CNN, NPR Marketplace, WYPR, WAMU, WTOP, the Washington Post, the Intercept, the Baltimore Sun, and a number of other print, radio, and television media for her consumer expertise. In 2017, Marceline won an award for Consumer Advocate of the Year by the National Association of Consumer Advocates (NACA), for Excellence in Advocacy from the Common Cents Conference as well as a joint award from the Community Development Network (with the CASH Campaign of Maryland) for their work ending predatory payday loans in Maryland.

Marceline received her Master's in Public Policy and International Affairs from the University of Pittsburgh and a Bachelor's of Journalism from the University of Missouri- Columbia. Marceline is the president of the board of directors of the Consumer Federation of America and serves on the board of directors of the National Community Reinvestment Coalition. She is also active in the arts in Maryland as a poet and essayist.

ABOUT THE MARYLAND CONSUMER RIGHTS COALITION

The Maryland Consumer Rights Coalition (MCRC) advances economic rights and financial inclusion through research, education, advocacy, direct service, and organizing. Founded in 2000, MCRC works with its 8,500 supporters and members to expand economic rights and reduce the racial wealth gap at the local, state, and federal level.

This report was funded by the Ford Foundation as part of its support of our Multi-State Collaborative. We thank them for their generous support. The findings and conclusions presented in this report are those of the authors alone, and do not necessarily reflect the opinions of the Ford Foundation or its staff.

ACKNOWLEDGEMENTS

Amy Hennen and Kat Hyland provided valuable feedback and insights into the debt collection process for both consumer and civic debt.

Jane Merkin provided critical background research into Maryland's existing policies, practices and regulations, particularly around the role of the Central Collections Unit. Melisha Neal created a road-map of the debt collection processes. Matthew Stubenberg for creating a user-friendly database of Maryland cases which we used for this analysis.

Emanwell Turnbull's legal and technical expertise provided important data analysis of collection cases as well as insights into the practices in Maryland.

Any errors or mistakes are solely those of the authors.

EXECUTIVE SUMMARY

By the end of 2018, consumer debt is projected to reach \$4 trillion – an all-time high. Today, Americans owe more than 26% of their annual income to consumer debt, which includes non-mortgage related debt such as credit cards, auto loans, and student loans. In 2010, 22% of Americans annual income went to their consumer debts.

Although multiple factors contribute to rising consumer debt, one key driver is student loan debt, which recently topped 1.5 trillion, making it the second highest source of consumer debt after mortgages. ⁴ Medical expenses and housing costs have risen faster than income – wages remain stagnant and for many workers, particularly low-income workers, this creates a perfect storm of deep indebtedness – a storm most cannot emerge from unscathed. ⁵

In Maryland, the cost of housing, student loan debt, and medical expenses have increased the debt burden of many, while wages have not kept pace – particularly for working families.

Another type of debt burden a consumer may carry is civic debt – debt owed to the State. Civic debt is usually acquired without the consumer intentionally choosing to take on the debt, as is the case with fees for emergency services, bills at State-owned hospitals, and when toll roads are the best or only way to get to work.

For too many low-income Marylanders, the debt burden becomes unmanageable and they fall behind on their payments. Maryland law provides numerous ways for creditors to collect from indebted individuals including body attachments and garnishments. To collect State-owed debt, Maryland uses fines, fees, and flags on vehicle registration to compel consumers to pay. Yet, there are few measures within Maryland to provide methods for an individual to repay a debt in an affordable, sustainable manner that doesn't exacerbate an already fragile financial situation. Payment plans, assistance programs, and legal counsel are rare, and ability to repay considerations are non-existent.

Although Maryland has some strong consumer protections in place to curtail abusive and deceptive debt collection practices, when it comes to civic debt, debt owed to the state, Maryland has exempted itself from the very protections it requires of private debt collectors.

¹ Konish, 2018

² ibid

³ ibid

⁴ Friedman, 2018

⁵ Issa, 2017

The concomitant failures to consider either ability-to-repay or affordability options, coupled with outdated, punitive practices to collect debts results in a system that deepens poverty and widens the racial wealth gap for low-income Marylanders.

Using a mix of qualitative and quantitative analysis, the Maryland Consumer Rights Coalition's (MCRC) findings reveal the disparate impact of debt and debt collection on communities-of-color for both consumer and civic debt.

Findings include:

- The existing racial wealth gap contributes to non-white borrowers having more consumer debts in collection, a higher debt load, and more student debt than white borrowers. 43% of non-white residents had at least one debt in collection, while only 19% of white borrowers had a debt in collection. 20% of non-white individuals had student loan debt compared to 14% of white residents.
- In 2016, there were 46,719 debt collection cases filed just in Prince George's County, Baltimore County, and Baltimore City.
- Nearly 400 body attachments were issued to consumers in Baltimore City and County for debts under \$5,000 during a six-month period. Body attachments were issued in about 14% of the debt-collection cases.
- More debt collection suits are filed in Maryland counties that have large communities-of-color.
- 76,611 Marylanders faced garnishment in 2016; 48,868 were wages garnishments, 27,744 were bank account seizures in 2016.
- Between 2015 and 2017, Maryland's Central Collection Unit (CCU) used the District Court system to collect on 12,102 State-owed debts, totaling just over \$18M.
- Racial demographics are a better predictor than income of where, and for how much, CCU sued Marylanders for debt than economic indicators. Geographic indicators had the strongest relationship with locations in which CCU sued for debt.
- Maryland explicitly exempts itself from the three-year statute of limitations on non-monetary judgment debt, and the twelve-year statute of limitation on monetary judgments.
- The State has access to consumer data through tax filings, property records, employment and wage records, and financial records. This data allows Maryland to track the financial lives of debtors who have limited income and assets. When a debtor's financial situation improves, Maryland revives collection efforts and begins garnishing wages and assets.

Policy Recommendations

Debtors' Prisons:

- Eliminate the use of body attachments for consumer debts below \$5,000.
- At a minimum, establish that no one can be arrested when court is not in session and eliminate bail requirements for consumer debt cases. An individual could be picked up, answer questions about their assets, and then released on their own recognizance.
- Establish that a body attachment may only be issued if both oral exam and show cause orders were delivered to the person to be served not left with a co-resident or served through certified mail.

Debt Collection:

- Require any post-judgment discovery to include a list of all types of income and assets that are exempt. This form should explain how to claim these exemptions.
- Require judgment creditors to pursue all out-of court post-judgment discovery options before requesting a post-judgment hearing.
- Raise debt exemptions for wage garnishment to a level that keeps a family of four out of poverty; in Maryland, that would be at least 60 times the Maryland minimum wage or 75% of wages, whichever is higher.
- Establish a right to legal counsel for consumer cases especially in debt collection and landlord tenant cases.

Civic Debt:

- Establish a waiver of the 17% fee when a consumer requests a payment plan.
- Place checks on Maryland's debt collection powers through legislation, regulation, and/or an order from Maryland's Attorney General. Limits should include:
 - A statute of limitations on civic debt;
 - Ending use of confessed clauses in CCU payment agreements;
 - Ending of immediate-suspension administrative flags on vehicle registration using;
 - Ending financial incentives program for state-employed debt collection employees; and,
 - Establishing an Ability-to-Repay (ATR) standard for civic debt following the model developed by the San Francisco Fines and Fees Task Force.

INTRODUCTION

By the end of 2018, consumer debt is projected to reach \$4 trillion – an all-time high. Today, Americans owe more than 26% of their annual income to consumer debt, which includes non-mortgage related debt such as credit cards, auto loans, and student loans. In 2010, 22% of Americans annual income went to their consumer debts.

Although multiple factors contribute to rising consumer debt, one key driver is student loan debt, which recently topped 1.5 trillion: the second highest source of consumer debt after mortgages. Medical expenses and housing costs have risen faster than income. Meanwhile, wages remain stagnant and for many workers, particularly low-income workers, which creates a perfect storm of deep indebtedness – a storm most cannot emerge from unscathed. 10

Another type of debt burden consumer may carry is civic debt – debt owed to a government. Civic debt is usually acquired without the consumer intentionally choosing to take on the debt, as is the case with fees for emergency services, bills at State-owned hospitals, and when toll roads are the best or only way to get to work.

For too many low-income Marylanders, the debt burden becomes unmanageable and they fall behind in their payments. Maryland law provides numerous ways for creditors to collect from indebted individuals including body attachments and garnishments. To collect State-owed debt, Maryland uses fines, fees, and flags on vehicle registration to compel consumers to pay. Yet, there are few measures within Maryland to provide ways for an individual to repay a debt in an affordable, sustainable manner that doesn't exacerbate an already fragile financial situation. Payment plans, assistance programs, and legal counsel are rare, and ability-to-repay considerations are non-existent.

Although Maryland has some strong consumer protections in place to curtail abusive and deceptive debt collection practices, when it comes to civic debt – debt owed to the state – Maryland has exempted itself from the very protections it requires of private debt collectors.

The concomitant failures to consider either ability-to-repay or affordability options, coupled with outdated, punitive practices to collect debts results in a system that deepens poverty and widens the racial wealth gap for low-income Marylanders.

⁶ Konish, 2018

⁷ ibid

⁸ ibid

⁹ Friedman, 2018

¹⁰ Issa, 2017

In this report, using a mix of qualitative, quantitative, and statistical methods, the Maryland Consumer Rights Coalition (MCRC) examines debt and debt collection practices in Maryland; provides a closer look at the role of State-owed debt through a case study of video tolls; compares and contrasts the impact of consumer and civic debt on low-income communities, particularly communities-of-color, and recommends policies and programs based on best practices that will provide a fairer and more equitable system for Marylanders.

POVERTY & CONSUMER DEBT IN MARYLAND

The cost of living in Maryland has dramatically increased in the past few decades, and our rules to protect working families in financial distress have not kept pace. Between 1990-2016, poverty in Maryland increased by 19.1%. ¹¹ Currently, 576,835 Marylanders are living in poverty across our state. ¹² More than 20% of Marylanders are asset-poor, meaning that if they lost their income, they would not have enough money to survive. ¹³ Black households comprise 34.3% of the asset poor. ¹⁴

While poverty is deepening, housing costs are rising. Today, a person would have to earn \$28.87 per hour to be able to afford a market-rate, two-bedroom. According to Prosperity Now, 50.5% of renters are cost-burdened. 6

As poverty has increased, so has indebtedness. Alongside rising housing costs, health care costs have skyrocketed. Over 288,000 Marylanders purchase their own health insurance. CareFirst, Maryland's largest insurer has proposed premium hikes that will result in costs ranging from \$1,030 to \$1,500 per year. These insurance costs, coupled with unexpected medical emergencies, may lead to medical debt – one of the biggest drivers of consumer debt. A report from the Consumer Financial Protection Bureau (CFPB) found that 59% of individuals who had been contacted by a debt collector stated it was due to owing medical debt. ¹⁸

Student loan debt has been an increasing issue in Maryland, just as it has been across the country. In Maryland, 54% of students graduate with debt, and the average debt is \$27,455. 19

Flat wages combined with rising costs of living means that it is difficult for many low-income Marylanders to survive economically, let alone thrive.

¹¹ Maryland Alliance for the Poor, 2018

¹² ibid

¹³ Prosperity Now, 2018

¹⁴ ibid

¹⁵ ibid

¹⁶ ibid

¹⁷ Consumer Health First, 2018

¹⁸ ibid

¹⁹ The Institute for College Access and Success, 2017

DEBT COLLECTION & DISPARATE IMPACT

When an individual falls behind on their payments, and efforts to obtain the debt through collection agencies fail, the creditor can pursue a monetary judgement for debts under \$5,000 in Maryland's District Court. In 2011, there were more than 130,000 debt collection judgements rendered. In 2016, there were 46,719 debt collection judgements in Prince George's, Baltimore County, and Baltimore City alone. While there may be many reasons that these jurisdictions experienced such a large number of collection suits, ProPublica's analysis from three other states found that, even accounting for income, rates of collection lawsuits are twice as high in majority Black communities compared to predominantly white ones.

In Maryland, 43% of non-white residents had at least one debt in collection, while only 19% of white borrowers had a debt in collection. One possible reason for this difference is the racial wealth gap: in Maryland, the typical non-white household has an average household income of \$83,827, while the typical white household has an average income of \$111,935. This means that Black households have fewer resources to cope with any type of financial emergency than white households.

Student loans drive debt loads higher, and in Maryland, borrowers-of-color are more likely to take out loans for higher education and face a higher rates of default than white borrowers. In Maryland, 20% of non-white individuals had student loan debt compared to 14% of white residents. Additionally, 15% of non-white student loan borrowers has student debt in collections, compared to 9% of white borrowers.

For a number of reasons, consumer debt collection lawsuits and the resulting judgements are disproportionately carried out in communities-of-color throughout Maryland.

DISPARATE IMPACT & DEBTORS' PRISONS

In many ways, Maryland's District Courts have become an extension of the debt collection industry. In the state, a lawsuit filed by a creditor for a principal amount that is \$5,000 or below is considered a small claim and is heard in District Court, where there are few or no rules of evidence

²⁰ Hopkins, 2011

²¹ Turnbull, 2016

²² ProPublica, 2015

²³ Urban Institute, 2018

²⁴ ibid

²⁵ ibid

applied, and few procedural safeguards.

The current process is riddled with problematic procedures that favor creditor attorneys over alleged debtors. First, many individuals never receive notice that they are being sued; notices are sent to outdated addresses, particularly in cases where the alleged debtor is sued by a property manager and may be experiencing housing insecurity as a result. Maryland allows personal service to include service by mail, by a sheriff, or a process server to the individual or someone residing at the same address. There have been a number of documented cases of "sewer service" in Maryland, when a process server has falsely claimed to have served a summons to an individual. Finally, for many low-income individuals, other concerns including the inability to take a day off of work, find child-care, or get to the court via public transit may prevent alleged debtors from attending a hearing. For those that do attend a hearing, the majority have little understanding of their rights, and only a fraction have access to legal counsel.

Unsurprisingly, consumers lose the majority of debt collection cases, resulting in a money judgment they must pay. Once a judgement has been rendered, debt collectors can garnish wages, property, and bank accounts to ensure repayment. To obtain the information needed to garnish wages, bank accounts, or property, an individual owing a judgement must answer the debt collector's questions about their assets. Usually the individual will receive a summons to return to court to answer these questions.

If the individual doesn't answer these questions either in person or in written responses, the judge can order the person to a contempt hearing. If the person fails to appear for the contempt hearing, the court can issue a body attachment, which is an order for arrest. Some Marylanders have had the sheriff show up at their door to arrest them; others have been picked up during a routine traffic stop when their body attachment showed up as the officer was running their tags. The individual is then arrested. Upon arrest, an amount of bail the person must pay to be released is set. If a defendant cannot pay this bail, they can end up languishing in prison for days or weeks until they can arrange to pay the bail bond set in the case.

While this is not a frequent occurrence, it continues to happen in Maryland – resulting in de facto debtors' prisons. A defendant may also be held in jail if they are picked up on a body attachment and the district court or court commissioner is not in session. In that situation, the individual may be held in jail until they can see a commissioner – sitting in jail for 1-3 days, just because they owe a debt.

In 2013, the Maryland General Assembly passed legislation to try to limit the practice. ²⁶ To assess

-

²⁶ Codified at Md. Code, Cts & Jud. Proc. §6-411

the effectiveness of the 2013 legislation in curbing this practice. MCRC partnered with the University of Baltimore Law School to review court dockets in which oral exams and show cause hearings are heard in Baltimore City and Baltimore County between June, 2014 and December, 2014. From the cases on the docket sheets, investigators picked a small number to examine more closely.

Findings:

The District Court of Maryland gave over 217,000 civil judgments in FY 2014. In the same year, fewer than 55,000 judgments were paid in full. Over 28,000 "aids of enforcement" were requested. Some of these 28,000 aids led to the arrest of indigent Marylanders: 77 in a sample of 2,769. Although not commonplace, arrest in debt collection cases is not an anomaly – it is a way that the District Courts work with debt collection attorneys to compel payments from indigent Marylanders.

Table 1: Debt Collection Cases Baltimore City and County – 6 months of cases

	Baltimore Baltimore		Total
	City	County	
Individuals	1,248	1,431	2,679
Body Attachments	175	208	384
Arrests	10	67	77
Turn-Ins	13	0	13

As Table 1 shows, in a six-month period, nearly four hundred body attachments were issued to consumers in Baltimore City and County for debts under \$5,000. Body attachments were issued in about 14% of the debt-collection cases. When body attachments are issued, the rate of arrest was approximately 20 percent overall.

²⁷ White, Turnbull, & Sine 2014

²⁸ Maryland Courts Administration, 2014

²⁹ 55,000 Judgments were marked "satisfied." However, creditors are relied upon to report when they have been paid in full, so some paid judgments may go unreported.

³⁰ "Aids of enforcement" includes several types of court order meant to help collect money from defendants who lose. They include garnishments of wages and property, orders to seize a debtor's property and the post-judgment examination procedures described in this report.

Table 2: Common Features in Cases Reviewed

	Baltimore City	Baltimore County	Total
Judgment under \$5,000	71%	74%	73%
Consumer has lawyer	1%	2%	2%
Plaintiff has lawyer	98%	98%	98%
Judgment adds prejudgment	49%	63%	56%
interest			
Judgment adds attorneys' fees	78%	78%	78%
Small business defendants	3%	2%	3%
Individual plaintiff	6%	4%	5%

Source: White, Turnbull, & Sine 2014

The average underlying debt owed is less than \$4,400. However, the addition of attorneys' fees (78% of the time), interest (56% of the time), and court costs add, on average, one-fifth to the amount of the original debt. Only 2% of consumers had legal representation while 98% of plaintiffs had a lawyer.

Most of the cases are affidavit judgements, meaning that the consumer did not defend the case. However, 50 of the 2,679 are confessed judgements, which allows a ruling to be entered against the consumer in the event of default, waiving the debtor's right to present any defense in court. Most of the confessed judgements were obtained by a single bail bondsman.

Property plaintiffs represent a large percentage in both the City and County (29% in the City, 40% in the County), while financial plaintiffs were consistently a small percentage (11% in the City, 12% in the County). Altogether there were 645 plaintiffs. While most had only a few defendants, the top 25 plaintiffs accounted for 50% of defendants on the dockets. These high-volume plaintiffs included large bail bonding businesses, property managers and owners, some medical providers, and the Mayor and Council of Baltimore City.

As Table 3 illustrates, certain sectors are far more likely to pursue body attachments to collect their debt. More than half the time someone misses a show cause hearing, a property owner will request a body attachment. In medical or bail debt, plaintiffs will pursue a body attachment 45% of the time. The financial sector is, by far, the least likely to ask for a body attachment if an individual misses his/her show cause hearing. In court observations, body attachments were

12

³¹ A confessed judgment is entered based upon a clause in a contract. Confessed judgment clauses expressly authorize a judgment to be entered against a debtor in the event of breach or default, essentially waiving the debtor's right to present any defense in court. Once a confessed judgment has been entered a defendant has 30 days from receiving notice to move to open, modify, or vacate the judgment.

³² The Mayor and Council of Baltimore City were one of two public plaintiffs accounting for a small percentage of cases on the dockets. The other plaintiff was the Commissioner of Labor Licensing & Regulation. Together they filed 44 cases, nine against business defendants and obtained three body attachments and one arrest.

granted 98% of the time. Therefore, the plaintiffs are the true determiners of whether or not they will ask the court for an attachment.

Table 3: Percentage of Missed Show Cause Hearings Turned to a Body Attachment

Plaintiff	Rate of Conversion to a Body Attachment
Property	52%
Bail Bondsmen	45%
Medical	44%
Financial	29%
Other	28%

While bail bondsmen and property owners are the most frequent and aggressive in pursuing body attachments, cities and counties in Maryland have used these methods to collect on state-owed, civic debt as well.

Baltimore City and Howard, Montgomery and Prince George's Counties have all used debtor's prisons as part of their civic debt collection efforts in recent years. Howard County requested that 12 consumers be arrested for debts averaging \$758. Prince George's

Policy is Personal: Debtors' Prisons

On a Saturday morning in 2014, 10 minutes after returning home from his night shift, two officers came to Marylander Mondrea Hasty's door to arrest him. They handcuffed him in front of his children, took him to jail and handcuffed him to a rail, where they left him for an hour. They then took his mugshot, took him to the magistrate, and set a court date for him to appear.

The reason? A \$89.89 vet bill. Hasty states he had paid the bill but the payment was never recorded. He missed his first court hearing, a second summons was sent but went to his old address. He then went to court and explained that he never received a second summons. A new court date was set, but he couldn't attend. After his arrest, another court date was set and when he appeared, he was told they were going to garnish his wages to collect the debt which had swollen to over \$500 as a result of attorney's fees.

County requested arrest warrants for 38 debtors who owed an average of \$2,462.

Table 4: Body Attachments Sought by Municipal Entities 2015-2017

Plaintiff	# of Motions for Body Attachment	Total Principal Amount of Debt in Complaints	Average Principal Amount of Debt
Howard County, Maryland	12	\$9,083.64	\$757.97
Mayor and City of Council of Baltimore	6	\$4,980.63	\$830.10
Montgomery County, Maryland	3	\$3,299.77	\$1,099.92
Prince George's County, MD	38	\$93,548.76	\$2,461.81

Source: Judiciary Case Search, 2015-2017

Alternative Approach: Ending Debtors' Prisons

In 2012, Illinois passed The Debtors' Rights Act of 2012, which significantly limits, the use of debtor's prisons in Illinois (Madigan, 2012). The bill:

- Required courts to notify borrowers in default that what types of income IL has determined is exempt from garnishment..
- Required courts to conduct an ability to repay examination. In the event that a borrower in default
 has only exempt income, courts are required to dismiss the case.
- Prohibits courts from issuing bench warrants for arrest unless the borrower was personally served
 with the hearing notice and the court believes that the borrower has failed to appear for the purpose
 of concealing non-exempt assets.
- Requires that bond that is posted by the borrower in default must be returned to the borrower after release, and cannot be transferred to the creditor. The provision prevents creditors from pursuing the arrest of indigent borrowers in order to obtain the bond in lieu of damages.
- Prevents creditors licensed by the Illinois Department of Financial and Professional Regulation from requesting a body attachment, unless a borrower repeatedly fails to appear in court after appropriate notification or has committed fraud to conceal non-exempt assets.
- Requires creditors to keep records of any collection actions that resulted in arrest, as well as
 maintain a written policy that their collection practices do not include requests for arrest.

The law covers payday lenders, consumer installment lenders, debt collection agencies and any attorney working on behalf of any of these companies.

^{3:}

³³ Woodstock Institute, 2012

The Disparate Impact of Debtors' Prisons

Although our analysis was unable to investigate the race and ethnicity of individuals who received body attachments and were arrested or jailed, several factors suggest that there is a disproportionate impact on Black communities. As mentioned above, more debt collection cases are filed in majority Black communities than in majority white ones. In addition, being stopped for a traffic violation will trigger arrest if the driver has a body. Given over-policing of Black communities, Black drivers are more likely to be pulled over and then arrested for body attachments than white drivers. The bail bonds industry is one of the most aggressive in seeking body attachments. This too, is indicative of the disproportionate impact of debtor's prison on Black residents, especially given the over-criminalization and incarceration of Black residents, particularly Black boys and men.

The debt collection system in Maryland works in concert with the small claims courts to privilege creditors at the expense of low-income Marylanders. Debtors' prisons, in particular, exemplify the egregious lengths to which the State criminalizes poverty, recreating Dickensian conditions, despite the fact that imprisonment for debt was outlawed by the Maryland constitution

Debtors' prisons create a two-tiered system of justice: those who can afford to pay a bail or bond do not go to jail, while those who can't afford to pay remain in jail. The practice creates a vicious cycle of poverty wherein the individual cannot work because they are jailed. They may lose their job, which, of course, makes it far more difficult to repay a debt. Jailing someone for a debt serves no constructive purpose: the individual is not violent, nor are they a danger to the community. They are simply poor, which is not supposed to be a jailable offense.

GARNISHMENTS

Once an individual answers questions about assets, the debt collection attorney can garnish wages, seize bank accounts as well as property. While we do not have a racial or gender breakdown of debt collection suits, there is a correlation between the number suits filed per county and the racial composition of the counties. Our research found that there are more debt collection suits filed in Maryland counties that have large communities of color. Our findings reinforce a study of Maryland debt collection cases in 2009 which found a similar disparate impact with communities of color over-represented in debt collection cases.³⁴

-

³⁴ Holland, Peter

Table 5: Garnishments Filed by County, 2016

County	Total Garnishments	Wage Garnishments	Property Garnishments
Prince George's	19,059	9,963	9,096
Baltimore County	14,831	10,539	4,292
Baltimore City	12,829	9,888	2,941
Montgomery	7,146	3,228	3,918
Wicomico	3,242	2,938	304
Charles	3,106	1,678	1,428
Harford	3,073	1,954	1,119
Howard	2,527	1,392	1,135
Frederick	2,043	1,223	820
Washington	1,669	1,193	476
Carroll	1,228	762	466
St. Mary's	1,056	657	399
Calvert	910	543	367
Worcester	647	569	78
Cecil	634	399	235
Dorchester	538	402	136
Allegany	518	382	136
Somerset	476	417	59
Caroline	299	223	76
Talbot	289	206	83

Queen Anne's	neen Anne's 217 137		80
Garrett	146	87	59
Kent	128	88	41
Total	76,611	48,868	27,744

Source: Judiciary Case Search, 2016

As Table 5 shows, 76,611 Marylanders faced garnishment in 2016; 48,868 were wages garnishments, 27,744 were property seizures. The amount of wages that are protected from garnishment is set by state statute. Unfortunately, Maryland's current law is one of the worst in the region. According to a report from the National Consumer Law Center, *No Fresh Start*, Maryland receives an "F" for our wage exemption law. Pennsylvania receives an 'A' grade for leaving all wages exempt for most debts, Delaware receives a 'D' grade for protecting 85% of wages, as does West Virginia for protecting 80% of wages. Virginia also receives a 'D' grade – although Virginia only protects 75% of wages, they include an allowance for 40 times the federal minimum wage.

In contrast, Maryland does the bare minimum, only protecting 75% of wages, or 30 times the federal minimum wage. This ensures that a low-income worker can keep only \$217.50 in wages per week or \$11,310 per year. The 2018 federal poverty guideline for an individual is \$12,140 and for a family of four \$25,100. This level of protection means that Maryland protects so few wages that an low-wage worker can be can be pushed below the federal poverty guidelines for repaying their debt. This is significant given that 18% of workers in Maryland are minimum-wage workers. The same statement of the



From National Consumer Law Center

17

³⁵ National Consumer Law Center, 2013

³⁶ https://www.payingforseniorcare.com/longtermcare/federal-poverty-level.html

³⁷ https://www.nelp.org/wp-content/uploads/Case-for-15-in-Maryland-January-2018.pdf

For workers and families living paycheck to paycheck, the ability to only protect \$870 per month makes it extremely difficult to increase their financial stability. More likely, any other financial setback may cause them to fall behind on other payments, leading to a vicious cycle of deepening debt and poverty for a person who is actively working and repaying their debt. Increasing the amount Maryland residents can protect from garnishment is necessary to allow an individual to continue to meet their basic needs and go to work – and thereby repay the debt they may owe.

As poverty increases throughout the State and hard-working residents struggle to make ends meet, the State's response has been anemic

Maryland's debt collection practices privilege creditors' need for payment over families need for financial stability. In many ways, the State and courts operate in ways that assist property managers, bail bondsmen, financial services,

Policy is Personal: Debt Exemptions

"When I was growing up, my mom was the victim of a financial triple whammy: divorce, illness, and job loss. Those circumstances, coupled with the housing market crash, meant we had debts we could not pay. Debt collectors lined up to garnish our assets and income. We lost our home and many family treasurers. But we lived in Indiana, which has higher debt exemptions than Maryland. Indiana's laws protected our modest savings and our car. So, Mom was able to find work as a nanny, and we moved into an apartment. If we had lived in Maryland, debt collectors could have seized our car, our savings, and most of Mom's wages and we would have been forced to live in a shelter." – Amber Collins, Baltimore City

and other creditors in pursuing aggressive collection tactics and collecting debt through judgements from Maryland residents. Yet, these practices pale in comparison to the tactics used when the debt is owed to the State.

MCRC examined the policies and practices of Maryland's Central Collection Unit (CCU) in collecting State-owed, civic debt. To better understand how CCU uses the court system to enforce civic debt, we conducted a quantitative analysis of all cases in which CCU took action in the District Court between 2015-2017. In that time frame, CCU took action on 12,102 lawsuits, with a total of just over \$18M in monetary judgements.

CIVIC DEBT: ENFORCEMENT

Civic or state-owed debt is any indebtedness to a government entity that an individual may incur. There are a number of ways a resident of Maryland may find themselves owing money to the State, including video tolls and associated civil penalties, tuition and fees at State schools, public

assistance and food stamp overpayment, fines for lapsed auto-insurance, and court-ordered criminal restitution. Local jurisdictions also issue civic debt, most commonly in the form of jurisdictional tickets for parking and traffic violations. Some civic debt is considered consumer

debt by law and consumer protections would apply, while other civic debt is not – so those debtors do not have the same protections.

When a Maryland State agency attempts to collect a civic debt, it begins by issuing written demands for payment at 30-day intervals. If the debt has not been paid after three statements, it can be referred to CCU, the State of Maryland's internal debt collection department. CCU uses government databases to find a consumer's contact information, employer, wages, bank accounts and other garnishable property. CCU then contacts the consumer and demands payment.

Not So Fun Fact

In 1992, in order to make CCU self-supporting, the agency began assessing a 17% collection fee on all debts. This had the effect of incentivizing prompt payment from those who could afford to avoid the 17% increase. It also allowed for the department referring the debt to collect 100% of their original bill. CCU has the authority to create an automatic payment plan following a "good faith" down payment for obligors who cannot afford to pay their bill in a lump sum. Other state agencies lack this authority and refer accounts requesting payment plans to CCU. This means that consumers who need a payment plan are charged the 17% CCU collection fee.

Sources:

- Chapter 128 of the 1992 Laws of Maryland, codified in Md. Code Ann., State Fin. And Proc. \$3-301, et seq.
- State of Maryland Central Collection Unit Department of Budget and Management, 2006

Harris and Harris, a private debt-collection firm, has a contract with CCU to collect State-owed debt on behalf of the State. The firm receives 7.9% of all monies recovered. CCU reports these collection efforts to credit bureaus, including Transunion and Experian. This reporting negatively impacts a consumer's credit score. If neither CCU nor Harris and Harris' collection efforts are successful, and the consumer owes at least \$750 to the State of Maryland, then CCU will sue the consumer in District Court to win a legal judgment. This money judgment allows CCU to garnish wages and property to satisfy the debt. CCU can also intercept Maryland State tax reimbursements once it has a judgment against a consumer.

As described in its handbook, CCU has specific considerations it takes into account when pursuing a lawsuit against a debtor:

Lawsuits

CCU moved to a self-supporting funding status effective June 1, 1992. Therefore, our use of lawsuits, the most expensive collection procedure, must be limited to cases that will bring in money, or are of such a high dollar amount and there is a possibility of collection, that the State's interest must be protected.

\$750 is CCU's minimum lawsuit debt amount, unless the debt is a student loan and the \$200 Federal regulation lawsuit minimum is required or unless there are some other extenuating circumstances. Debts ranging from \$750 to \$5,000 should be referred for lawsuit if there are assets (wages or property to attach) or the debt was a college debt. Debts above \$5,000 should be referred for a lawsuit if there is a possibility of collection (i.e. assets to attach). Example: a \$6,000 hospital debt for a drug program patient, 25 years of age, with earnings of \$15,000/year should be referred for a lawsuit; but a \$6,000 debt for a mental health hospital for a 64 year old debtor on social security and not owning a home should not be referred for a lawsuit. The tools available to you to determine assets are the ESA Wage information; MVA information; Assessments and Taxation Information; Credit Bureau reports; CCU's Statements of Financial Condition; CCU's Monthly Statement of Income and Expenses, etc.

Source: 2006 Delinquent Accounts Handbook

Monetary Judgments

Twenty-nine percent of the judgments won by CCU are affidavit judgments, the typical judgment used in consumer debt. Five percent of judgments are consent judgments – used when a consumer negotiates a settlement during the affidavit judgment process. Thirty-one percent of judgments won by CCU are confessed judgments, in which CCU confesses to owing a debt to the State *on behalf of* a consumer following the failure of a consumer to satisfy a pre-suit agreement with a confessed clause.

CCU has a strong success rate in seeking monetary judgements. Of cases filed between 2015 and 2017, just 14% of defendants had their case dismissed or a trial judgement entered in their favor. CCU won an average judgement of \$1,528.02 in the remaining 86% of cases.

Consumers who defended themselves against the suit received fewer and smaller judgments. Affidavit judgment defendants who filed an intent to defend had their cases dropped by CCU 93% of the time, but only 22% of consumers filed an intent to defend. Sixty percent of affidavit-judgment defendants did not defend themselves, and 95% of those had affidavit judgments entered against them. Across all judgment types, when consumers were represented by an attorney, the judgments against them were an average of \$365 less than the average principal. Consumers without representation saw no reduction between the average principal and

the average judgment. As you can see in Table 6, the rate of attorney representation varies significantly across jurisdictions.

Table 6: Rate of Attorney Representation by County

County	Rate of Attorney Representation
Baltimore City	4.22%
Baltimore County	1.48%
Prince George's County	24.68%
Montgomery County	2.64%
Harford County	6.08%
Howard County	34.11%
Carroll County	6.19%

Collecting on a Judgment: Garnishments and TRIP

After CCU wins a monetary judgement against a consumer, there are a number of ways to collect the debt including wage garnishment, seizure of funds from a bank account, and seizure of vehicles, homes, and other funds and properties.

As a collector for the State, CCU has another tactic at its disposal that other collectors do not have: Maryland's Tax Return Interception Program (TRIP). TRIP is a collaboration between CCU and the Comptroller of Maryland that allows CCU to intercept Maryland residents' tax refunds. CCU uses the acronym as a verb, "We will continue to TRIP the debtor [until the debt is payed]." ³⁸

The TRIP program can also be used by agencies to collect debts without being referred to CCU first. The Department of Labor Licensing, and Regulations' website states, "[A]ny debt of one year old or greater, that has not already been transferred to the Central Collection Unit and is not under current appeal and whose debtor has made little or no effort to repay, will be certified for State income tax refund interception. Any State tax refund payment due to a claimant that has an outstanding debt will be intercepted and applied to that debt in accordance with the agreement stated above. [CCU] has oversight of this process and charges the debtor a ten

³⁸ State of Maryland Central Collection Unit Department of Budget and Management 2006

percent (10%) collection fee of any account certified for this interception."

Perverse Incentives

The State of Maryland has created a team-based financial incentive program for CCU staff. The 2006 Delinquent Accounts Handbook explains that, "Incentives are paid if the Unit increases collections over the prior year by a designated percentage. During FY 2006, \$184,970 was paid for incentives." At that time there were 113 positions at CCU. If the incentive is divided equally among all CCU staff, then each staffer received a bonus of \$1,637. This bonus program is intended to increase the total debt collected annually – regardless of variation in the amount of debt owed to the State year to year. It incentivizes the use of progressively invasive and aggressive debt collection tactics against consumers without regard for the consumer's ability to repay the debt.

CONSUMER PROTECTIONS IN MARYLAND'S CIVIC DEBT COLLECTION PROCESS

Consumer rights advocates have fought for and won essential consumer protections in the debt collection process. The Federal Debt Collections Practices Act (FDCPA), passed in 1978 prohibits false, deceptive, misleading, harassing, abusive and offensive conduct during collection of consumer debts. Unfortunately, civic debt is excluded from these protections. CCU and Harris and Harris, on the State of Maryland's behalf, are legally permitted to use abusive, harassing tactics like calling at unusual times and contacting a consumer at work. The 2006 Delinquent Accounts Handbook includes this illuminating section, which implies that CCU condones the use of threats in debt collection:

Debtor Excuses

In regard to debtor excuses, put the <u>Burden of Proof</u> or <u>Correction on the debtor</u>. For telephone protests/disputes, set a deadline and inform the debtor that the account is on its ways to more serious collection actions if the dispute is not resolved. If the debtor disputes the debt <u>in writing</u>, we must stop our collection activity until we have answered the correspondence and verified the accuracy of the debt.

CCU is also exempted from state-level protections. Maryland law allows a creditor three years to collect a debt from a consumer before the debt expires. ³⁹ If a creditor sues and wins a monetary judgment before those three years have passed, that monetary judgment is valid for 12 years. ⁴⁰

³⁹ MD Cts & Jud Pro Code § 5-101

⁴⁰ Md. Code Ann., Cts. & Jud. Proc. \$5-102

Maryland explicitly exempts its own civic debt collection efforts from these limits. ^{41 42} Between 2015 and 2017, CCU made collection attempts on 207 judgments that were more than 12 years old, some dating back to 1989.

As the section below from the 2006 Delinquent Accounts Handbook illustrates, the State will use its powers to seize a debtor's taxes and continue to monitor a person's wages. When the individual's earnings increase, CCU may revive a debt-a practice that is prohibited for private consumer debt collectors.

Abatements/Settlements

All requests for CCU to accept less than the full amount are forwarded to the Abatement Committee. You will be notified of the Abatement Committee's decision. If an abatement is coded Uneconomical to Pursue (AUP), we will continue to TRIP the debtor and monitor the ESA Wages of the debtor, to determine whether to bring the debt back to the active file – and possibly to file a lawsuit.

Unlike private debt collectors, who are subject to the statute of limitations, CCU can continue to attempt to collect on the debt until it is satisfied or the consumer dies – whichever happens first.

Table 7 reviews the similarities and differences in policies and practices between private consumer debt collection and Maryland's State-owed debt collection.

Table 7: Differences in State-owed debt enforcement and private debt enforcement

	State-owed Debt Enforcement	Private Debt Enforcement
Subject to the consumer protections enumerated in the Fair Debt Collections Practices Act (FDCPA)? FDCPA is a federal law enacted in 1978 to prevent personal bankruptcy, marital instability, loss of employment and invasion of personal privacy. It prohibits	No. Traffic fines and other criminal and municipal fines and fees, are excluded from the term "debt" within the FDCPA.	Yes.

⁴¹ MD Court of Appeals Decision Central Collection Unit. State of Maryland v. Atlantic Container Line. Ltd. 277 Md.626 (1976)

⁴² Md. Code Ann., Cts. & Jud. Proc. \$5-102

false, deceptive, misleading, harassing, abusive and offensive conduct during collection of consumer debts.		
Data used to collect debts:	 Employment Standards Administration Wage Information; Unemployment Insurance Administration's Wage Record; MVA information; Assessments and Taxation information; Credit Bureau reports; CCU's Statements of Financial Condition 43 	 Consumer information accessed through data brokers; Credit Bureau reports
Use of Confessed Judgments:	Yes.	No.
Body Attachments	De facto permissible – requested in a small number of civic debt collection suits.	De facto permissible – requested in a small number of private debt collection suits.
Wage Garnishments	\$217.50 wages protected per week	\$217.50 wages protected per week
Property Garnishments	\$1000 in home goods protected \$6,000 wild card protected	\$1,000 in home goods protected \$6,000 wild card protected
Vehicle Registration	Vehicle registration may be suspended or flagged for non-renewal via MVA Administrative Flag until civic debt is satisfied or a plan for satisfaction is made and is in good standing. Administrative flags are not discharged by bankruptcy.	No power to impact vehicle registration.

⁴³ State of Maryland Central Collection Unit Department of Budget and Management 2006

Statute of Limitations for Non-Judgment Debt	None ⁴⁴	Three years 45
Statute of Limitations for Judgment Debt	None ⁴⁶	Judgments expire after 12 years unless the creditor files a notice of renewal.
What collection tactics may a debt collector use if the obligor is found to be judgment proof due to type of income or amount of income?	 Suspension/non-renewal of vehicle registration pending payment of debt Intercept tax refunds via TRIP program Monitor the obligor's financial situation using government data; upon improvement, use garnishments to collect civic debt. 	None

⁴⁴ MD Court of Appeals Decision Central Collection Unit. State of Maryland v. Atlantic Container Line. Ltd. 277 Md.626 (1976)

45 MD Cts & Jud Pro Code § 5-101

46 Md. Code Ann., Cts. & Jud. Proc. \$5-102

47 Md. Code Ann., Cts. & Jud. Proc. \$5-102

Alternative Approach: Ability to Repay

When possible and appropriate, [municipalities should] base fine and fee amounts on an individual's ability to pay, to ensure consequences do not place an inequitable burden on low-income [residents]. There is much momentum towards this goal. The California Judicial Council recently directed courts throughout California to develop processes to base fines and fees on ability to pay. The California Judicial Council also recently won a Price of Justice grant from the United States Department of Justice to develop and pilot ability to pay tools. Other state court systems, such as Michigan, have moved toward basing fines and fee on ability to pay. When people get a fine or fee that is unrealistic for their income/budget, they are less likely to pay. When the amount is manageable for their income level, they pay, according to discussions with researchers.

Ability to pay processes should include the following attributes:

- Have a presumption of inability to pay for anyone who is homeless, receiving public benefits, or at/below 250% Federal Poverty Line (approximately \$60,000 for a family of four).
- For total inability to pay, offer options including community service (without participation fees, based
 on an hourly rate at or above minimum wage, and based on the reduced fine amount); and in which
 service is satisfied by participation in social services programs, job training, education, drug treatment,
 etc.; or suspension or dismissal of fine.
- For people with some, but limited ability to pay, reduce fines and offer flexible payment plans without a
 participation fee.
- Allow for online enrollment in payment plans and alternatives to monetary payment.
- Include easy-to-read information about alternative payment options based on ability to pay on the notices of the fee/fine and on relevant websites.
- Do not charge an up-front fee before allowing an ability to pay determination. Make late fees reasonable and part of the ability to pay process.

Excerpted from San Francisco Fines and Fees Task Force: Initial Findings and Recommendations

Disparate Impact of Debt Collection

Our research shows that Maryland's policies and practices for collecting both State-owed civic debt and private consumer debt have a disparate impact on communities of color, can lead to interaction between consumers and the criminal justice system, and perpetuates cycles of poverty.

While there are 24 counties in Maryland (including Baltimore City), between 2015 and 2017, CCU only filed lawsuits against residents of seven counties.

Table 8: CCU Cases by County, 2015-2017

County	Cases filed 2015-2017	% of all cases 2015-2017	Average Judgment	% non-Hispa nic white people	Median Income	Poverty Rate
Baltimore City	3,001	42.24%	1528.43	28.10%	\$44,262	23.1
Baltimore County	2,002	28.18%	1454.52	61.80%	\$68,989	9.3
Prince George's County	709	9.98%	1646.32	14.80%	\$75,925	9.7
Montgomery County	433	6.09%	1732.94	48.40%	\$100,352	6.9
Harford County	436	6.14%	1448.36	78.70%	\$81,052	7.7
Howard County	345	4.86%	1524.27	58.10%	\$113,800	4.9
Carroll County	179	2.52%	1823.11	90.80%	\$87,060	5.7

Source: Judiciary Case Search, 2015-2017

As Table 8 and the map above show, Baltimore City residents bore the brunt of CCU's debt collection attempts in District Court, with 42.88% of all complaints examined being filed against City residents. Carroll County saw the least activity among jurisdictions where cases were filed, with just 2.67% of complaints being filed there. The likelihood of a defendant winning a case (as defined by not having a judgment entered against them) varied significantly from county to county. Defendants in Montgomery County won 23.99% of the time, while defendants in Baltimore County won just 9.46% of the time.

MCRC tested for correlations between CCU's District Court activities and garnishments across the state, and geographic factors, economic factors, and racial demographics using the Pearson Correlation Coefficient. The data tested is in Appendix B: Correlation Methodology.

Table 9: Correlations in Private and Civic Debt Collection

Relationship Strength: Moderate Positive Strong Positive Weak Relationship Moderate Negative Strong Negative		CCU's Collection Activities, 2015-2017		All Garnishments, Civic and Private, 2016			
		Number of Cases Filed	Average Principal Amount	Average Judgment Won	All	Property Garnishmen ts	Wage Garnishment s
Geograph	County Population	R = 0.6146		R = 0.7328	R = 0.8172		
ic Factors	# of Toll Facilities in County	R = 0.6905	R = 0.6199	R = 0.5997	R = 0.6283	R = 0.5397	R = 0.6464
	Median Income of County	R = -0.116	R = 0.3392	R = 0.3576	R = 0.055	R = 0.1877	R = -0.0334
Economic Factors	Poverty Rate of County	R = 0.0841	R = -0.1942.	R = -0.2122	R = -0.0616	R = -0.1348	R = -0.0109
Percent Increase in Poverty 1990-2016		R = 0.108	R = 0.5125	R = 0.5147	R = 0.4266	R = 0.4937	R = 0.3573
Race & Ethnicity	Percent of Population that is non-Hispa nic White	R = -0.5924	R = -0.575	R = -0.5016	R = -0.7716	R = -0.7687	R = -0.7259

-

⁴⁸ Excluding facilities targeting out-of-state travelers and tourists.

As you can see in Table 9, geographic factors had the strongest relationship with both private and State-owed debt collection: the more people who live in a county, the more likely they are to be sued for State-owed debt or garnished by any debt collector. This may, in part, be connected to the use of toll-financed roads in densely populated areas – CCU began collecting delinquent video tolls and associated civil penalties in December, 2015.

Surprisingly, economic factors like the poverty rate and median income had no relationship with which communities are experiencing high rates of debt collection activities. The only economic factor that has any relationship to the debt collection activities studied was increases in poverty: CCU's activity has a moderate positive correlation with increases in poverty. CCU is suing for higher amounts in counties that have seen the most growth in poverty rates in the last 25 years. We found no other significant relationships between debt collection and poverty. This suggests that there may be a causative relationship between State-owed debt and increasing rates of poverty.

Debt collection is more closely aligned with racial demographics than economic indicators. For both State-owed debts and debts generally, communities-of-color bear the brunt of debt collection efforts.

CIVIC DEBT: ENFORCEMENT

In addition to allowing body attachments, pursuing garnishments, surveilling debtors via State data, and self-exempting from consumer protection laws, Maryland also pursues civic debt through a coordinated effort between CCU and the Motor Vehicle Administration (MVA) to criminalize indebtedness.

Flagging vehicle registrations for non-renewal or immediate suspension is one of the central tactics used by the State of Maryland to collect civic debt. An administrative flag can be placed on a vehicle's registration for a variety of reasons, including for non-payment of civic debt like parking tickets and video tolls, or when the vehicle owner has an account referred to CCU. When a vehicle has an administrative flag on it, it's registration cannot be renewed, and the title may not be sold or transferred.⁴⁹

Driving without a valid vehicle registration is a criminal misdemeanor in Maryland. If a vehicle owner continues to drive a car after their registration expires or is suspended due to non-payment of a civic debt, they face a maximum penalty of a \$500 fine and restrictions on their driver's license.

⁴⁹ Maryland Vehicle Administration, 2011

In most cases, an administrative flag is accompanied by a \$30 administrative flag fee, which also must be paid before the flag is removed. If an administrative flag is not addressed before the vehicle's registration expires, the registration will lapse. The National Highway Traffic Safety Administration (NHTSA) estimates that 75% of drivers with suspended licenses continue to drive. It seems likely a similar number of drivers would continue to drive a vehicle with suspended registration. ⁵⁰ CCU has satellite locations in MVA offices to facilitate consumers paying civic debt in order to renew their vehicle's registration.

Alternative Approach: End License – or Registration – For-Payment System

"In June 2017, California ended its license-for-payment system. AB 103, which took effect July 1, 2017, bans driver's license suspension for outstanding traffic fines going forward. This policy change came on the heels of coordinated advocacy by Back on the Road California and its affiliated organizations, including litigation brought on behalf of suspended drivers by ACLU of Northern California, Bay Area Legal Aid, Lawyers' Committee for Civil Rights of the San Francisco Bay Area, Legal Services for Prisoners with Children, Pillsbury Winthrop Shaw Pittman LLP, and Western Center on Law & Poverty, Litigation remains pending, however, because the parties dispute whether reforms provide relief to the hundreds of thousands of drivers who suffered under the discarded policy.


Governor Jerry Brown wrote, in endorsing reform, that license-for-payment suspension 'places an undue burden on those who cannot afford to pay. . . . Often, the primary consequence of a driver's license suspension is the inability to legally drive to work or take one's children to school."

Source: Driven By Dollars: A State by State Analysis of Driver's License Suspension Laws for Failure to Pay Debt

Using data from the MVA, we estimate that there are 869,109 cars in Maryland with invalid registration as a result of administrative flags. To put that in context: one in every seven cars in Maryland has an invalid registration as a result of an administrative flag, the majority of which stem from non-payment of a civic debt. The geographic distribution of both CCU's debt collection activities and toll roads – two avenues that can lead to administrative flags – suggests that people living in communities of color are more likely to receive administrative flags on their registration.

-

⁵⁰ National Highway Traffic Safety Administration, 2000



One in every seven cars in Maryland has an invalid registration as a result of an administrative flag.

The State of Maryland's use of administrative flags on vehicle registration to collect debt creates a vicious cycle in which consumers must work to generate income to satisfy a debt but cannot legally drive to work, nor reach employment through public transit. If a consumer uses their car to get to work despite the suspended or lapsed registration, then they are committing a criminal misdemeanor.

Alternative Approach: Traffic Ticket Amnesty Program

"In April 2015, member organizations of Back on the Road California released *Not Just a Ferguson Problem: How Traffic Courts Drive Inequality in California*. The report detailed how revenue collection incentives have turned California traffic courts into a two-tiered system that works for people who have money and fails those without. It showed that significantly increased fines and penalties, combined with policies that required full payment of all fines and fees before the validity of a citation could be challenged, resulted in over 4.2 million suspended driver's licenses simply because people could not afford to pay or fight an infraction ticket.

Not Just a Ferguson Problem attracted wide national attention to the ways that citations and license suspensions disparately impact low-income individuals and families in California. In response to the mounting public pressure, California's Governor Jerry Brown spearheaded the creation of a time-limited Statewide Traffic Ticket Amnesty Program, making it easier for many Californians to seek reduction of their traffic fines and reinstatement of their licenses. The state's Chief Justice, Tani G. Cantil-Sakauye, also put issues of court access on the forefront of the state's judicial planning agenda."

Source: Stopped, Fined, Arrested: Racial Bias in Policing and Traffic Courts in California, Back On The Road

CASE STUDY: VIDEO TOLLS

Background

In the last 15 years, the State of Maryland has radically shifted how it funds the development, operation, and maintenance of transportation at the state and local level. Facing a budget shortfall and the need to fund transportation projects, Governor Ehrlich proposed the *Transportation Trust Fund – Transportation Financing – Increased Revenues Act* in 2004, which raised the cap on toll-serviced transportation bonds from \$1.5 billion to \$2 billion, increased vehicle registration fees, and allowed the MVA to charge higher fees across the board.

Civic Debt: Electronic-Tolls

Tolls, including video tolls, are an important facet of the transportation funding stream. In recent years as electronic-tolling has grown in popularity, State-owed debt related to electronic-tolls and their associated civil penalties has grown exponentially.

Drivers can pay tolls electronically in two ways: E-ZPass and Video Tolls. Cars traveling in electronic-only toll lanes are scanned for an E-ZPass transponder. If the vehicle has an E-ZPass, then the cost of the toll is deducted from a prepaid account. If the vehicle doesn't have an E-ZPass, or if there are insufficient funds in the E-ZPass account, then the toll equipment uses a photo of the vehicle's license plate to identify and bill the registered owner for the toll.

Civil Penalties

In order to address egregious non-payment of tolls by a small but significant number of drivers, in 2013 Maryland passed a law creating strict enforcement mechanisms for unpaid tolls. In accordance with the new law, when a vehicle owner fails to pay a video toll within 45 days, they will receive a civil citation and a civil penalty, set at \$50 by the MDTA. If the toll and civil penalty are not paid within 75 days, the MVA places an administrative flag on the vehicle's registration, which must be cleared by paying the video toll, civil penalty, and a \$30 flag fee before an owner can renew the vehicle's registration or sell the vehicle. If a vehicle incurs \$1,000 in unpaid toll violations, the MVA will issue an administrative flag that immediately suspends the vehicle's registration. The 2013 law also permits the MDTA to refer unpaid video tolls and civil penalties to CCU.

Impact of 2013 Law

In fiscal year 2016, MDTA processed 6.1 million video tolls. Of those tolls, 1.8 million were assessed a civil penalty and referred to CCU for collection. The outstanding balances of video toll transactions referred to CCU in 2016 was \$104.3 million.⁵² That figure includes \$12.3

⁵¹ Department of Legislative Services, 2017

⁵² Department of Legislative Services, 2017

million or 11.8% in unpaid tolls and \$92 million or 88.2% in civil penalties.

Recent reporting by the Washington Post found that, according to MDTA data, "[s]ince summer 2014, more than 479,000 people have been referred to the state's Central Collection Unit, 207,000 have been sent to the MVA to have holds placed on their registration renewal — and of those, more than 22,000 have had their registration suspended because of toll violations."

Flaws in Electronic-Toll Collection

Drivers who are un- or underbanked have more barriers in using the E-ZPass system. In Maryland, 4.8% of households are unbanked and 23.9% are underbanked. Thirty percent of E-ZPass users do not have a bank account or credit card connected to their account and must make payments manually. 55

A driver does not receive immediate notification of insufficient funds in an E-ZPass account when driving in electronic-only lanes. A driver on an electronic-only toll road may not even know that they are obligated to pay a toll at all: toll facilities on these roads are not obvious, and roadside signage can be insufficient to explain the process. Older drivers are especially at risk for this mistake.

Written notifications often arrive weeks after the toll was assessed, and sometimes never arrive at all. Regular commuters who are unaware of problems in processing payment may have dozens of unpaid video tolls before they receive the first notice that something is wrong.

Draconian Penalties

The MDTA sets the penalty for late payment of a video toll at \$50, regardless of the amount of the unpaid toll. Civil penalties are assessed per transaction, meaning that two video toll transactions that are part of the same round trip will be assessed separate \$50 penalties. The MDTA can, at its discretion, waive civil penalties on video tolls.

The MDTA cannot arrange a payment plan, so if a vehicle owner cannot pay a debt in one lump sum, they will be referred to the Central Collection Unit (CCU) to arrange a payment plan for an added fee of 17%.

-

⁵³ Lazo April 28, 2018

⁵⁴ Prosperity Now, 2018

⁵⁵ Lazo, 2018

Alternative Approach: Day Fines

"Day fines originated in Scandinavia in the 1920s and have proliferated in Europe and South America. A day fine is a proportional fine, like an income tax, that takes into account both the severity of the offense and the offender's income. Any particular crime has a severity level worth a certain number of days of pay, and then the income of the defendant is calculated to determine the total fine. For example, in Finland, a day fine is equivalent to half of a daily discretionary income, which police may look up in a national database of personal earnings. The result is greater equitability among people of different economic classes and incomes and similar levels of felt hardship regardless of one's financial station."

"[C]ourts in the United States have piloted Day Fines that are proportioned to people's incomes. In some of these pilots, courts saw their overall revenue go up, and their disproportionate impact go down. Since day fines are calculated to be bearable at different income levels, collection rates are much higher than with traditional fines."

Sources:

- A Fine Scheme: How Municipal Fines Become Crushing Debt in the Shadow of New Debtors' Prisons
- San Francisco Fines and Fees Task Force: Initial Findings and Recommendations

Reform Efforts in Maryland

In 2018, Senator Manno passed a bill that allows the MDTA to recall accounts of \$300 or more that have been referred to CCU, in order to create a process by which civil penalties for video tolls can be waived

In May 2018, Governor Hogan announced that E-ZPass transponders are now free for Maryland drivers. This may reduce the total number of video tolls issued by lowering the barrier to participate in the E-ZPass program. However, free transponders will not help un- and underbanked drivers who may not be able to keep an account in good standing.

CONCLUSION & RECOMMENDATIONS

Maryland has seen a rapid rise in poverty and cost of living in the past decade. Yet, despite the increased economic security of residents, the State has continued to permit debt collection processes in courts that assist creditors rather than debtors; support policies that increase the cycle of poverty through the use of arrest and egregious wage garnishment; and failed to create policies or programs that benefit low-wage workers and struggling families. Moreover, debt and

debt collection activities are disproportionately borne by borrowers-of-color, which increases the racial wealth gap. Finally, Maryland has granted itself nearly unchecked power in collecting civic debts. The debt a consumer owes the State can grow exponentially through the debt collection process, with layers of fines added to unpaid fees.

Debt collection actions operate through the court system, through legislation, and through the State. There are a number of promising practices and policies that Maryland should adopt to expand economic security for low-income residents.

Recommendations

• Debtors' Prisons

• Programs:

■ Provide trainings on body attachments to Judges and Hearing Examiners (who preside over oral examinations in some jurisdictions) to ensure that the relevant rules and legislation are followed.

o Policy:

- Eliminate the use of body attachments for consumer debts below \$5,000;
- At a minimum, establish that no one can be arrested when court is not in session and eliminate bail requirements for consumer debt cases. An individual could be picked up, answer questions about their assets, and then released on their own recognizance;
- Establish that a body attachment may only be issued if both oral exam and show cause orders were delivered to the person to be served not left with a co-resident or served through certified mail.

o Research:

■ Investigate body attachments and arrests per county to assess trends as well as disparate impact.

• Debt Collection

o Policy:

- Require any post-judgment discovery to include a list of all types of income and assets that are exempt. This form should explain how to claim these exemptions;
- Require judgment creditors to pursue all out-of court post-judgment discovery options before requesting a post-judgment hearing;
- Raise debt exemptions for wage garnishment to a level that keeps a family of four out of poverty; in Maryland, that would be at least 60 times the Maryland minimum wage or 75% of wages, whichever is higher;

■ Establish right to legal counsel for consumer cases – especially debt collection and landlord tenant cases.

Research:

 Research debt collection cases across the state by county, and consider disparate impact.

Civic Debt

• Programs:

- Establish an amnesty program for MVA administrative flags similar to California's traffic ticket amnesty program;
- Establish wrap-around support services when a consumer is referred to CCU. For example, when an individual goes to MVA to pay their debt in order to remove an administrative flag, they should be provided with financial counseling and benefits check-ups at that time by a state or nonprofit agency;
- Establish work-program option for low-income debtors to repay civic debt (find examples).

o Policy:

- Establish a waiver of the 17% fee when a consumer requests a payment plan;
- Place checks on Maryland's debt collection powers through legislation, regulation, and/or an order from Maryland's Attorney General. Limits should include:
 - A statute of limitations on civic debt;
 - Ending use of confessed clauses in CCU payment agreements;
 - Ending of immediate-suspension administrative flags on vehicle registration using;
 - Ending financial incentives program for state-employed debt collection employees; and,
 - Establishing an Ability-to-Repay (ATR) standard for civic debt following the model developed by the San Francisco Fines and Fees Task Force

Education:

■ "Know Your Rights" education for consumers who are being sued for civic debt.

Research:

- Review toll-serviced bond agreements to reveal the terms the State of Maryland has committed to on behalf of its drivers;
- Investigate the scope and impact of Maryland's TRIP program.

BIBLIOGRAPHY

Archives, M. S. (2018, June 4). *Maryland At a Glance: Transportation*. Retrieved from Maryland Manual Online: https://msa.maryland.gov/msa/mdmanual/01glance/html/highways.html

Atkinson, T. (2016). A Fine Scheme: How Municipal Fines Become Crushing Debt in the Shadow of New Debtors' Prisons. *Harvard Civil Rights-Civil Liberties Law Review Vol:* 51, 190-238.

Back On The Road. (2016). Stopped, Fined, Arrested: Racial Bias in Policing and Traffic Courts in California. Berkley.

Brzozowski, K. (April 13, 2018). Holding out on E-Z Pass? Maryland tolls may start going electronic-only. *Delmarva Now*,

https://www.delmarvanow.com/story/news/local/maryland/2018/04/13/maryland-tolls-go-electronic-only-2019/515401002/.

Campbell, C. (2017). Lower tolls didn't cost Maryland as much as expected, transportation secretary says. *Baltimore Sun*.

Carter, C. a. (2013). *No Fresh Start: How States Let Debt Collectors Push Families into Poverty* . Boston: National Consumer Law Center.

Ciolfi, M. S. (2017). *Driven By Dollars: A State by State Analysis of Driver's License Suspension Laws for Failure to Pay Debt.* Charlottesville: Legal Aid Justice Center.

Consumer Health First. (2018). 2018 Maryland Insurance Administration Rate Review and Analysis. Retrieved from Consumer Health First: http://www.consumerhealthfirst.org/health-insurance-rate-review/

Department of Legislative Services. (2017). *Maryland Transportation Authority - Video Tolls - Collection*. Fiscal and Policy Note.

Friedman, Z. (2018, June 13). Student Loan Debt Statistics In 2018: A \$1.5 Trillion Crisis. *Forbes*, pp. https://www.forbes.com/sites/zackfriedman/2018/06/13/student-loan-debt-statistics-2018/#161813517310

Group, E.-Z. P. (2018, June 4). E-Z Pass Group Home . Retrieved from http://www.e-zpassiag.com/

Hill, K. (2018, February 22). How a \$90 Vet Bill Can Ruin Someone's Life. *Splinter*, pp. https://splinternews.com/how-a-90-vet-bill-can-ruin-someones-life-1819984260.

Holland, Peter A. "Junk Justice: A Statistical Analysis of 4,400 Lawsuits Filed by Debt Buyers" Loyola Consumer Law Review 26: 2

Hopkins, J. S. (2011, July 24). A push for more proof in debt-collection lawsuits. *Baltimore Sun*, pp. http://www.baltimoresun.com/business/bs-bz-debt-collection-overhaul-20110724-story.html.

Issa, E. E. (2017, November 3). 2017 American Household Credit Card Debt Study. Retrieved from Nerd Wallet: https://www.nerdwallet.com/blog/average-credit-card-debt-household/

Konish, L. (2018, May 21). Consumer debt is set to reach \$4 trillion by the end of 2018. *CNBC*, pp. https://www.cnbc.com/2018/05/21/consumer-debt-is-set-to-reach-4-trillion-by-the-end-of-2018.html. Retrieved from

https://www.cnbc.com/2018/05/21/consumer-debt-is-set-to-reach-4-trillion-by-the-end-of-2018.html

Lazo, L. (April 28, 2018). *Maryland rakes in millions of dollars from toll fines and penalties.* Washington, DC: Washington Post.

Madigan, A. G. (2012, July 25). *MADIGAN: NEW LAWS BAN SENDING DEBTORS TO PRISON FOR DEBTS, PROTECT CONSUMERS FROM HIGH COSTS OF REFUND ANTICIPATION LOANS.*Retrieved from Illinois Attorney General:

http://www.illinoisattorneygeneral.gov/pressroom/2012 07/20120725.html

Maryland Alliance for the Poor. (2018). *Maryland Poverty Profiles: 2018*. Retrieved from http://mapadvocacy.org/wp-content/uploads/2018/01/Maryland-Poverty-Profiles_2018_1-15-2018_T.pdf

Maryland Courts Administration. (2014). *Civil Case Activity Report, Financial Year 2014*. Retrieved from http://mdcourts.gov/district/statistics/2014/fy2014.pdf

Maryland Department of Transportation. (n.d.). *Transportation Trust Fund*. Retrieved from http://www.mdot.maryland.gov/newMDOT/Finance/TransportationFund.html

Maryland Transportation Authority. (n.d.). *Toll Rates Tables and E-ZPass® Customer Service Centers*. Retrieved May 8, 2018, from http://mdta.maryland.gov/Toll Rates/rates Index.html

Maryland Vehicle Administration. (2011, April). Flag Chart. Annapolis, Maryland.

National Highway Traffic Safety Administration. (2000, February). *Effectiveness Of Administrative License Suspension And Vehicle Sanction Laws In Ohio*. Retrieved from https://one.nhtsa.gov/portal/site/NHTSA/menuitem.554fad9f184c9fb0cc7ee21056b67789/?vgnextoid=7d 370ebf1fcbff00VgnVCM1000002c567798RCRD&vgnextchannel=d8274dc9e66d5210VgnVCM1000006 56b7798RCRD&vgnextfmt=default

Prosperity Now. (2018). *Data by Location: Maryland*. Retrieved from Prosperity Now Score Card: https://scorecard.prosperitynow.org/data-by-location#state/md

Prosperity Now. (2018). *Scorecard: Maryland*. Retrieved from http://scorecard.prosperitynow.org/2016/state/md

San Francisco Fines and Fees Task Force. (2017). San Francisco Fines and Fees Task Force: Initial Findings and Recommendations. San Francisco: The Financial Justice Project San Francisco and Office of the Treasurer and Tax Collector City and County of San Francisco.

State of Maryland Central Collection Unit Department of Budget and Management. (2006). *Delinquent Accounts Handbook*.

Steiner, E. S. (2017, January 9). Confessed Judgments - What does it mean in Maryland? Retrieved May 5, 2018, from

https://www.steinerlawgroup.com/single-post/2017/01/09/Confessed-Judgments---What-Does-it-Mean-in-Maryland

The Institute for College Access & Success. (2017). *State by State Data*. Retrieved from The Project on Student Debt: https://ticas.org/posd/map-state-data#

Transportation Task Force. (2003). *Transportation Needs and Funding Report*. Annapolis, MD: Maryland Department of Transportation.

Turnbull, E. (2016). Calculations from Judiciary Case Search.

Urban Institute. (2018, May 16). *Student Loan Debt*. Retrieved from Debt in America: An Interactive Map: https://apps.urban.org/features/debt-interactive-map/

Waldman, P. K. (2015, October 8). *The Color of Debt: How Collection Suits Squeeze Black Neighborhoods*. Retrieved from ProPublica:

https://www.propublica.org/article/debt-collection-lawsuits-squeeze-black-neighborhoods

White, M., Turnbull, E., and Sine. J, "Arrests for Civil Debt: Case Studies from Baltimore City and County. University of Maryland Baltimore and Maryland Consumer Rights Coalition.

Woodstock Institute. (2012, March 21). General Assembly considers two proposals to eliminate debtors prison in Illinois. Retrieved from

 $\underline{https://www.woodstockinst.org/uncategorized/general-assembly-considers-two-proposals-to-eliminate-de\ \underline{btors-prison-in-illinois/}$

APPENDIX A: CCU'S DISTRICT COURT ACTIVITIES, 2015-2017

In order to better understand how CCU uses the court system to enforce civic debt, we conducted a quantitative analysis of all cases in which CCU took action in the District Court between 2015 and 2017. In that time frame, CCU took action on 12,102 lawsuits, with a total of just over \$18M in monetary judgements.

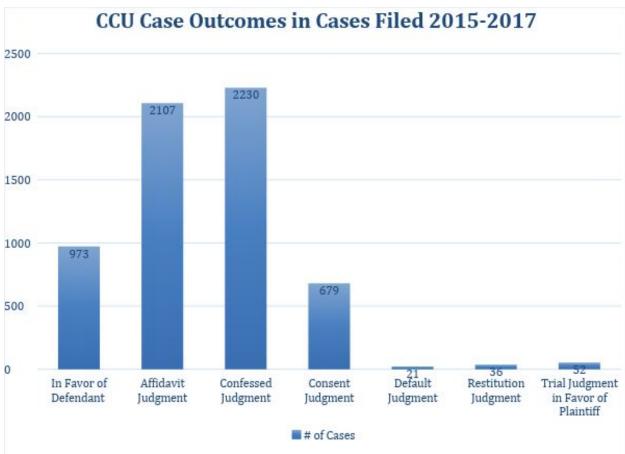


Table 1: Outcomes of Cases

Confessed judgments are the result of a legal process which allows a creditor's attorney to file an affidavit with the lawsuit which "effectively confesses, on behalf of the debtor, that the judgement is owed." ⁵⁶ In this process, the first notification the consumer will receive from the District Court will be a notice that they have a judgement against them. The debtor then has 30 days to file a motion to open, modify, or vacate the judgment against them. Confessed judgments are not permitted in cases with consumer loans or transactions. Therefore, the confessed judgements are most likely for cases that are not related to consumer transactions or loans. When

⁵⁶ Steiner, 2017

CCU used the confessed judgment process, CCU was awarded an average of \$204 in attorney's fees – an order of magnitude larger than the attorney's fees awarded in judgments where the defendant has the opportunity to defend themselves prior to a judgment being entered.

Affidavit judgments are the typical legal process used to collect private consumer debts. To win an affidavit judgment, the creditor first files the affidavit in District Court, then the defendant is served with a court summons, a copy of the complaint, and all related documents. The defendant has 15 days to file a Notice of Intention to Defend, which triggers a trial, or negotiate a settlement with the creditor. The terms of that settlement may be filed with the court, and in those instances, it is called a **consent judgment**. If the defendant neither defends themselves or negotiates terms with the creditor, a judge will review the affidavit and documents and will likely enter a default judgment against the defendant. Table 1 shows the process for affidavit judgments, and the outcomes of the affidavits CCU filed between 2015 and 2017.

APPENDIX B: MVA ADMINISTRATIVE FLAGS DATA

To better understand the use of administrative flags, we submitted a data request to the MVA for historical information on administrative flags, non-renewal of vehicle registration, and immediate suspension of vehicle registration, by municipality. The MVA advised that they do not collect historical data on administrative flags, and instead provided a point in time report on administrative flags that did not include geographic distinctions.

Table 2: Point in Time data from Oct. 7, 2017 on Administrative Flags by MVA

	Source of Flag	Count	% of Total Flags
Jurisdiction related flags		570,839	57%
	Parking	103,933	10%
	Red Light	74,880	8%
	Speed Camera	279,039	28%
	School Bus Camera	629	0.06%
	Tolls	112,358	11%
Immediate-Suspension Flags on Vehicles with Unexpired Registration		104,249	
	Insurance Compliance	24,325	23%
	VEIP (emission controls)	77,882	73%

	Tolls	4,063	4%
Non-renewal Flags on Unexpired Registered Vehicles (excluding suspensions)		215,273	22%
Flags that have resulted in non-renewal of registration		780,469	78%

Table 3: MCRC Analysis of Registration Status of Vehicles with Administrative Flags

	Count	Percent of Vehicles with Valid Registration
Estimate of vehicles with expired registration due to administrative flag ⁵⁷	764,860	15%
Vehicles with un-expired, suspended registration	104,249	2%
Vehicles with invalid registration as a result of flags	869,109	17%
Vehicles with valid registration	5,104,050	100%

Our analysis shows that on October 7, 2017, 869,109 vehicles in Maryland had suspended or expired registration as a result of administrative flags. Flags are primarily used to collect civic debt; 57.33% of flags resulted from non-payment of jurisdictional fines and fees. Non-payment of video tolls resulted in 112,358 non-renewal flags and 4,063 immediate suspension flags.

_

⁵⁷ Based on estimate that 2% of flags are duplicative.