	FY18	FY19	FY20*	FY21*	FY22	FY23
Citations mailed	34,201	54,837	50,698	7,058	59,614	52,066
Citations per active camera	68	56	36	5	37	35
Citations from opposite direction	20,720	34,415	31,573	4,827	42,127	37,739
Citations from same direction	12,928	20,413	19,125	2,231	17,487	14,327
Citations with direction not captured	553	9	0	0	0	0
Total fines	\$8,549,750	\$13,708,125	\$12,674,500	\$1,764,500	\$14,903,500	\$13,016,500
*School closures during COVID-19 pandemic resulted in fewer bus trips.						





Figure 18. Georgia Avenue Bus Stop Locations

Georgia Avenue and Eastern Ave - Silver Spring






Figure 4. River Road Bus Stop Locations

#### River Road and Butler Road - Bethesda





Figure 6. Arlington Road Bus Stop Locations

## Arlington Road and Elm Street - Bethesda





Figure 8. East-West Highway Bus Stop Locations

#### East West Highway Bus Stop - Silver Spring





Figure 10. Colesville Road Bus Stop Locations

### Colesville Road and Spring St - Silver Spring



Colesville Road and Fenton St - Silver Spring

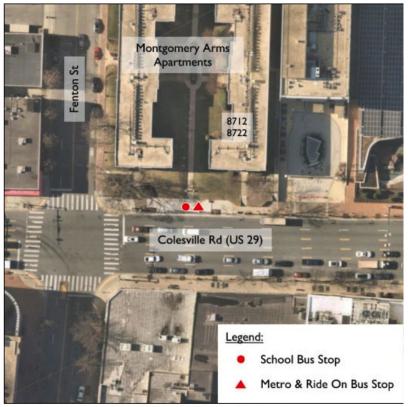


Figure 11. Colesville Road Bus Stop Locations


## Colesville Road and Fenton St - Silver Spring





Figure 13. University Boulevard East Bus Stop Locations

University Boulevard East Stops - Silver Spring



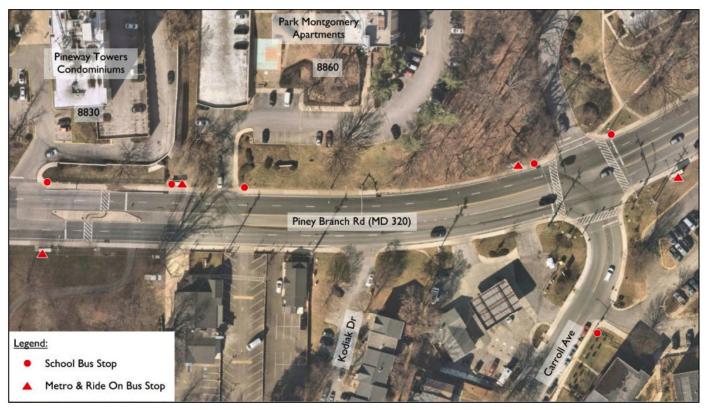


Figure 14. Piney Branch Road Bus Stop Locations

# Piney Branch Road and Kodiak Drive - Silver Spring